





CRUISE CLOSE TO HOME®

along the Columbia & Snake Rivers

Follow Lewis and Clark's epic 19th-century expedition along the Columbia and Snake Rivers aboard the newest riverboats in the region. Enjoy unique shore excursions, scenic landscapes, and talented onboard experts who bring history to life.

Small Ship Cruising Done Perfectly®









Texas Coop Power

September 2023



Better— Together

Makers grow Texas' colorful homecoming mum tradition -and their own skills-by working cooperatively.

Story by Kristen Pettineo Photos by Wyatt McSpadden

> ON THE COVER Kisha Clark, right, with Lundyn Byrd, whom she mentored in the art of mum-making. ABOVE Materials that will blossom

> Photos by Wyatt McSpadden

Bigger and 12 Dance Hall Darlings

> After decades of rocking the countryside, the beloved Triumphs take a final bow.

Story and photo by Erich Schlegel

Currents The latest buzz

TCP Talk Readers respond

Co-op News Information plus energy and safety tips from your cooperative

Footnotes in **Texas History** When Pigs Fly By Tom Widlowski

TCP Kitchen No-Bake Desserts By Vianney Rodriguez

Hit the Road Mysterious Markings By Chet Garner

Focus on Texas Photo Contest: Night Sky

Observations Wild Blue Yonder By Pam LeBlanc

S: YURI I STOCK. ADOBE. COM. LIGHTBULB: PETERSCHEIBER. MEDIA I SHUTTERSTOCK. COM. AUSTIN: ELNARIZ I STOCK. ADOBE. COM

Planter Banter

RESEARCHERS HAVE LEARNED that plants "talk," using a process called cavitation, when tiny bubbles burst and produce mini shock waves inside a plant's vascular system. Sort of like what happens in your joints when you crack your knuckles.



"There's two kinds of coaches: Them that's fired and them that's gonna be fired."

-BUM PHILLIPS

FINISH THIS SENTENCE

My favorite swimming hole is ...

Tell us how you would finish that sentence. Email your short responses to letters@TexasCoopPower.com or comment on our Facebook post. Include your co-op and town.

Here are some of the responses to our July prompt: **Darkness is only scary when** ...

You're 91 years old, living alone a mile from a neighbor, the power goes out and you can't find your cellphone.

HAROLD R. CLARK NUECES EC KINGSVILLE

It's the bottom of your empty bag of chocolates.

MONICA MILLER COSERV CARROLLTON

You're 10 years old and have to go to the outhouse at night.

NORMA KRANZ UNITED COOPERATIVE SERVICES SOMERVELL COUNTY

You feel something furry and you know the dog is outside.

GAYLA LEECH CECA ALBANY

You can't see what is making noise and coming toward you.

BOBBY REA TRINITY VALLEY EC ELKHART

Visit our website to see more responses.

Contests and More

ENTER CONTESTS AT TEXASCOOPPOWER.COM



\$500 RECIPE CONTEST

Chocolate

FOCUS ON TEXAS PHOTOS

Local Landmarks

CAST-IRON GIVEAWAY

Heirloom-quality cookware from Fredericksburg Cast Iron Co. can be yours! Enter online now to win.




LIGHTBULB MOMENT

Here's a reading recommendation for children that will enlighten them about how rural electrification changed America for the better.

Wish Upon a Crawdad takes place in 1940 Oregon. It tells the tale of 12-year-old Ruby Mae Ryan, whose family is about to get electricity for the first time thanks to the electric cooperative formed by her parents and neighbors and who is trying to earn enough money to buy a surprise gift for her mother.

"I hope kids will take away a greater appreciation for all the wonderful things they can do because of electricity," says author Curtis Condon, a retired co-op magazine editor.



In a Manner of Speaking

KINDLY NOTE that Austin is the politest American city.

That's according to a survey of more than 1,500 residents of the 30 largest metropolitan areas in the U.S. Preply, a language learning app and e-learning platform, conducted the survey.

Fort Worth ranks third.

Pardon us for saying so, but the same survey lists Houston as the 10th-rudest city. $\,$

September 4

National Newspaper Carrier Day

"Were it left to me to decide whether we should have a government without newspapers or newspapers without a government, I should not hesitate a moment to prefer the latter." So said Thomas Jefferson.

TCP TALK



JULY 2023 'I Love All the Love Here'

'As a parent of an autistic child who participated in Camp CAMP for many years, I was overjoyed to see this fine organization recognized in your magazine."

MARTIN GIBLIN PEDERNALES EC SPRING BRANCH

Knowing Natives

Native grasses? Really? The first grass you list (Johnson grass) was imported from Turkey [Ranchland Revival, July 2023]. I can remember my father cursing it and the man it was named for when I was a boy. It is listed as a noxious weed in 19 states and under certain circumstances becomes deadly to cattle and horses.

Jim Evans Victoria EC Port Lavaca

EDITOR'S NOTE Sharp eye, Jim. Rancher Jon Taggart has planted Johnson grass until native grasses become established, but it's not native to Texas.

Old-School Luxury

These fantastic hotels are true reminders of old-school luxury and comfort [Sleeping Giants, July 2023]. I recommend stepping out and trying all these magnificent hotels.

Bill Koenig Fayette EC West Point My grandmother was one of the original Rangerettes [Kilgore's Kickers, June 2023].

HOLLY ANTHONY VIA FACEBOOK

Historical Details

I had never known about the post-revolution battles with Mexico [Second Sacking, July 2023]. I also learned a new word or two from the author.

Keith Brown Pedernales EC Lago Vista

I noticed a discrepancy. At the end it says the two attacks on Texas drove the Texians to join the United States six years after the Mexican

attacks in 1842. That would make it 1848 when Texas joined the U.S. In school, we learned that Texas joined the U.S. on December 29, 1845. Did I miss something some-

Bill Beverly Trinity Valley EC

EDITOR'S NOTE Our mistake, Bill. Texas joined the U.S. three years after the 1842 attacks. The story has been corrected on our website.



TCP WRITE TO US

letters@TexasCoopPower.com

Editor, Texas Co-op Power 1122 Colorado St., 24th Floor Austin, TX 78701

Please include your electric co-op and town. Letters may be edited for clarity and length.

♠ ⑤ ○ ⑥ ② Texas Co-op Power

TEXAS ELECTRIC COOPERATIVES BOARD OF DIRECTORS

Chair Neil Hesse, Muenster • Vice Chair Avan Irani, Robstown Secretary-Treasurer Bryan Wood, San Augustine • Board Members Dale Ancell, Lubbock Mark McClain, Roby • Julie Parsley, Johnson City • Brandon Young, McGregor PRESIDENT/CEO Mike Williams, Austin

COMMUNICATIONS & MEMBER SERVICES COMMITTEE

Mike Ables, Bellville • Matt Bentke, Bastrop • Marty Haught, Burleson Gary Miller, Bryan • Zac Perkins, Hooker, Oklahoma • John Ed Shinpaugh, Bonham Rob Walker, Gilmer • Buff Whitten, Eldorado

MAGAZINE STAFF

Vice President, Communications & Member Services Martin Bevins Editor Chris Burrows • Associate Editor Tom Widlowski

Production Manager Karen Nejtek • Creative Manager Andy Doughty Advertising Manager Elaine Sproull

Communications Specialist Jéden Clark • Communications Specialist Alex Dal Santo Print Production Specialist Grace Fultz • Food Editor Vianney Rodriguez • Digital Media Specialist Caytlyn Phillips • Senior Communications Specialist Jessica Ridge Senior Designer Jane Sharpe • Proofreader Suzanne Featherston

TEXAS CO-OP POWER Volume 80, Number 3 (USPS 540-560), Texas Co-op Power is published monthly by Texas Electric Cooperatives. Periodical postage paid at Austin, TX, and at additiona offices. TEC is the statewide association representing 76 electric cooperatives. Texas Co-op Power's website is TexasCoopPower.com. Call (512) 454-0311 or email editor@TexasCoopPower.com.

SUBSCRIPTIONS Subscription price is \$4.44 per year for individual members of subscribing cooperatives and is paid from equity accruing to the member. If you are not a member of a subscribing cooperative, you can purchase an annual subscription at the nonmember rate of \$7.50. Co-op members: Please notify your co-op of address changes or other subscription requests POSTMASTER Send address changes to Texas Co-op Power (USPS 540-560), 1122 Colorado St., 24th Floor, Austin, TX 78701. Please enclose label from this copy of Texas Co-op Power showing old address and key numbers

ADVERTISING Contact Elaine Sproull at (512) 486-6251 or esproull@texas-ec.org for information about purchasing display ad space in *Texas Co-op Power* and/or in our 26 sister publications in other states. Advertisements in *Texas Co-op Power* are paid solicitations. The publisher neither endorses nor guarantees in any manner any product or company included in this publication. COPYRIGHT All content © 2023 Texas Electric Cooperatives Inc. All rights reserved. Reproduction of this issue or any portion of it is expressly prohibited without written permission. Willie Wiredhand © 2023 National Rural Electric Cooperative Association.







ONE ASSET SOARS ABOVE ALL OTHERS

GET YOUR FREE ULTIMATE GOLD INFORMATION KIT FROM U.S. MONEY RESERVE!



If you would have taken \$150,000 of your money and bought physical gold in 2000, you would now have over \$1 million at today's gold prices.* That's an incredible increase of over 600%—outperforming the Nasdaq, Dow, and S&P 500. Many analysts believe that the long-term gold bull run has only just begun and predict its current price to rise—even DOUBLE—in the future.

In today's volatile economic environment, it is essential to diversify with gold. If you have been waiting to enter the gold market, this is your opportunity to join the thousands of Americans who are protecting their future by transferring money into gold. Unlock the secret to wealth protection with your free Gold Information Kit—absolutely free from the experts at U.S. Money Reserve.

CALL NOW FOR YOUR FREE GOLD INFORMATION KIT

Order the ultimate Gold Information Kit from the experts at U.S. Money Reserve, with over 65 pages of insider information!

- Why own gold now
- The secrets to gold ownership
- Maximizing your profit potential
- Exclusive offers and intro savings

CALL TOLL-FREE TODAY!

1-855-426-7168

Vault Code: TX41



Call right now to receive two exclusive BONUS reports: 25 Reasons to Own Gold Now and Protection in the Risk Zone!













©2023 U.S. Money Reserve. "Based on the change in gold's price from \$263.80/oz. (10/27/00) to \$1,852.20/oz. (01/06/23). The markets for coins are unregulated. Prices can rise or fall and carry some risks. **The company is not affiliated with the U.S. Government and the U.S. Mint.** Past performance of the coin or the market cannot predict future performance. Prices may be more or less based on current market conditions. All calls recorded for quality assurance. Coins enlarged to show detail. Offer void where prohibited.



Makers grow Texas' colorful homecoming mum tradition—and their own skills—by working cooperatively

BIGGER AND BETTER— TOGETHER

Homecoming season is upon us.

How can you tell? Well, there's football, for sure. And the unflinching heat finally starts standing down. But maybe the biggest—BIGGEST—clues are the over-the-top mum assemblies that high school students flaunt in the name of school spirit and Texas tradition.

It used to be that homecoming mums meant corsages, a nice arrangement easily pinned to a dress. But sometime in the 1970s, Texas mums became Texas-sized—extravagant masses of ribbons, buttons, charms and bells.

Families could spend hours creating them. Or they can turn to someone like Kisha Clark, for whom mums are serious business. Just don't call them cute.

"When I hear someone call my mum business cute, that's like nails on a chalkboard to me," Clark says, laughing. "This isn't a hobby. I'm not just throwing glitter at the kitchen table. Mums are works of art. I take them seriously, and I take my business seriously, too."

So seriously that Clark launched Mums Inc., a professional organization for mum-makers. Clark, who lives in Providence Village, near Denton, believes there's power in numbers and in working cooperatively—whether it's for sourcing materials in bulk, staying on top of new trends, referring customers or building skills.

"Really anything," Clark said. "When I first got started making mums, the business was competitive. But I think

OPPPOSITE Kisha Clark, a cybersecurity expert, is fully immersed in the mum-making business. RIGHT A vast array of ribbons serves as Clark's palette.



we're better together. I mean, doctors have professional membership organizations. Attorneys do too. But nobody was talking about the mum industry this way. Why not?"

Clark, a member of CoServ, an electric cooperative based in the Metroplex, has been in the mum business for more than 20 years, first learning the trade from her grandmother while growing up near Fort Cavazos (formerly Fort Hood) in Killeen. She loved making mums in high school but never dreamed of making a career of them. Instead, she went to college and studied something totally different: cybersecurity.

But she wasn't out of the mum business for long.

"It was 2002. I was 23 years old and driving home from my first cybersecurity job in Plano, and I passed a school with a big sign out front," Clark said. "It said something about picking up homecoming mums, and I suddenly





remembered how much I loved making them in high school. I thought, 'Hey, I could do that.' And from that moment, I became kind of obsessed with learning the business and making mums again."

Clark scoured the internet to source supplies, get a better understanding of the market and network with other mummakers. But in the early 2000s, information was scarce online. The mum business was driven mostly by word-of-mouth referrals, and it could be tough to get a foothold.

Clark saw an opportunity. With her unique combination of crafting skills and computer expertise, she says she became one of the first mum-makers to sell supplies, mum kits and custom mum designs on the internet.

Her first year was slow. She sold just two mums. But each homecoming season, Clark's customer base grew, and within just a few years, it became less a hobby and more a bona fide side hustle. Today that business, DK Florals, produces 30–35 mums every season. Some take up to 24 hours of work, and they sell for anywhere from \$250 to well over \$800.

Maybe it's because of Clark's day job—managing a team of engineers—or maybe it's because she's a self-described leader by nature. But as her mum business grew more successful, Clark felt like there was potential for something much bigger.

"I was talking to another mum-maker friend," Clark says.
"She needed some supplies, and we ended up trading some items we both needed. We got to talking about the business, and we realized we needed to create some kind of network."

"When I first got started making mums, the business was competitive. But I think we're better together."

That's when Mums Inc. was born. It started as a Facebook group for mum-makers in 2012, but the conversation kept getting bigger.

"We started buying supplies together, which got us a better cost," Clark says. "And as our numbers grew, we began teaching marketing. And from there, it just took off."

Before long, Clark was hosting events for Mums Inc. members and leading in-person and virtual classes. What started as a homegrown Facebook group has now spun into a full-fledged professional membership organization with 188 members from all over Texas and some from Oklahoma, New Mexico and Florida. For an annual fee of \$35, mum-makers become part of a professional network, gaining access to its tips and techniques, resources, and referrals.



FROM OPPPOSITE Clark shows Lundyn Byrd some of her techniques for crafting a mum. Byrd, a 2023 Aubrey High School graduate, has had her own mum business for three years. Mums can easily weigh 10 pounds and sometimes twice that.

friends' high school-aged kiddos needed a mum or a garter, they'd call me and I'd do it."

Clark saw McGlothin's work and saw the potential for a business. She reached out through Facebook and encouraged McGlothin to consider joining Mums Inc.

"That's when I realized that this could be more than just a hobby," McGlothin says. "I was just barely breaking even at the time, and I wasn't really approaching this as an entrepreneur. And now I have a profitable business."

But mostly, McGlothin is grateful that there's a group of skilled artisans passing down a Texas tradition.

"In our group, there are so many years of professional mum-making experience," she says. "We have people who have been making mums for their kids and grandkids, going back decades. That kind of experience is priceless—and it's being handed down generation by generation in our group. We share braiding techniques, know-how and new trends. I find it all incredibly valuable.

"And I'm glad it's not getting lost."
For Clark, that kind of connection
embodies the potential she envisioned
when she started the mum collective.
Yes, the big, beautiful mums themselves
are the end product. But for Clark, Mums

Inc. is really about people reaching their potential and building a community.

"Whether I'm managing engineers or leading Mums Inc., deep down, it's about people growth," Clark says. "I like to see people beyond what they see in themselves. Mums Inc. was like a bunch of flower seeds. They were going to grow, but now they're in the same pot, growing together. And now we have this beautiful rainforest."

Clark takes pride in knowing Mums Inc. members can help put their children through college, pay for family vacations or leave their jobs—because of mums.

"Yes, I love mums," Clark says. "But my joy? It's in seeing this community succeed." ■

Mums Inc. has its own TikTok account where Clark shares social media marketing expertise. After all, the video-sharing social media network is practically tailor-made for showing off her big, colorful, ornate designs. And these days, most of Clark's Generation Z customers are on there, too.

"TikTok has been great for us, but this is about so much more," Clark says. "This is about us being taken seriously and giving people the tools they need to realize their full potential. And we're not just a bunch of crafty moms. We're businesswomen."

Erica Muñoz McGlothin, a mum-maker and Mums Inc. board member, wholeheartedly agrees. The Temple mom began making mums for friends and family as a hobby.

"I'm kind of a creative person by nature," she explains. "I love the pageantry of it. I love that it's so Texas. So when my

Dance Hall After decades of rocking the countryside, the beloved Triumphs take a final bow Darlings

T ALL BEGAN in the summer of 1959 in Rosenberg, southwest of Houston. Tim Griffith's dad was a traveling salesman and came home one day with a used electric guitar and amp.

Obviously, the younger Griffith needed a band.

"I played saxophone in the nearby Needville High School band," Don Drachenberg says. "We got a few other friends together, and next thing you know, we're playing our first gig in January of 1960. A sock hop in Richmond."

Band member Denny Zatyka's dad was a distributor for Lone Star beer and allowed the teens—the Triumphs—to practice in a beer warehouse, Drachenberg says. "Through the years we all had regular jobs," he says. "I became an American history high school teacher; Denny inherited the Lone Star beer distributorship; Tim Griffith was a civil engineer; Teddy Mensik worked in a machine shop; and Gary Koeppen was an insurance salesman."

In 1966 the band recorded the Hank Williams tune *I'm So Lonesome I Could Cry*, sung by another founding member, B.J. Thomas. It became a national hit. The song launched a solo career for Thomas, a Grammy winner whose hit songs included *Raindrops Keep Fallin' on My Head* and *Hooked on a Feeling*.

From there the Triumphs started playing the Central Texas dance hall circuit, through the '60s and into the '70s, bringing their rock tunes to dance halls in towns including Brenham, East Bernard, El Campo, Hillje, La Grange, Schulenburg, Shiner, Tate and Weimar.

Dance hall historian Gary E. McKee, editor of *Texas Polka News*, says Saturday nights were for rock 'n' roll dances; Sunday afternoons were for polka bands and an older crowd. On Friday nights, of course, folks were busy with high school sports.

Through the 1960s, the Triumphs were among the best-known circuit bands in Central Texas, along with the Barons and Roy Head and the Traits.

By 1980, as the world embraced disco and the Triumphs missed spending time with their families after more than a decade of working weekends and holidays, the band took a break. They regrouped in 1992.

But on a chilly Saturday night this past February, the Triumphs took their final bow in appropriate surrounds: at Swiss Alp Hall near Schulenburg in Fayette County. Sixty-three years after that first sock hop in Richmond, they played their last show.

Butch Bosak was there—along with about 450 loyal fans. Bosak played guitar with the Barons way back when. "When we were playing, we owned the place," he says. "We competed with [the Triumphs], but they were always family to us. We'd go to their New Year's Eve dances. Now that they are gone, there is a void."

"These old dance halls have wooden floors on pier-andbeam foundations," Drachenberg explains. "The floor would bounce like crazy when our fans danced and stomped to our music. The floors were going 'whoomph! whoomph!' We had big speakers stacked on top of each other in front of the stage, and we figured we better tie them down so they don't fall down on our fans."

Jonathan Socha, owner of Lee County Peanut Co., followed the Triumphs through the ages. "If you weren't soaking wet with sweat from dancing, you weren't having a good time," he says. "Swiss Alp was basically a hay barn with windows. We sweated our tails off."

Sandy Randolph grew up in Smithville. She would catch a ride with friends to any performance nearby. "I started sneaking into the dances when I was 13," she says. "The shows were the big social gathering of our area."

The Triumphs played at lifelong fan Catherine Poppe's 50th wedding anniversary.

"They play all kinds of music, they attract all kinds of people," says Poppe, who retired from Fayette Electric Cooperative in 2021. "It's just truly amazing the draw that this band has, and now they're going to be part of history."

Over the past few years, as the band's members aged, "the band lost its family feeling," Drachenberg says. "We discussed that it might be time to stop."

Co-founder and lead guitarist Tim Griffith died in December 2022. "Tim's death was the exclamation point on our decision to hang it up," says Drachenberg, 81, a member of Fayette EC. "Our band had a magical *something*. From that magic, our fan base grew and grew. It was great to see fans that have been following us for 60 freaking years.

"We had a hell of a run."

During intermission of the final performance, McKee presented the Triumphs with an honor from Texas Dance Hall Preservation.

"It was bittersweet," McKee says. "They played the soundtrack of my life."



FALL SAVINGS

















Start a Chain Reaction

See why chain necklaces are always in fashion

From red carpet A-listers to the finest jewelers in the world, there are two trends you're sure to see right now: the triple-strand chain and the paper clip chain. We say, why not have both? The *Golden Trio Necklace* combines the best of both worlds. Featuring 18k yellow gold that's been layered over jewelers metal with a lobster clasp, this necklace can stand alone or be paired with other jewelry to make a statement.

Chain necklaces are a perennial hit. Don't believe us? According to Vogue, "you can never have too many" and "A sparkling chain link necklace can be as happy floating over an evening dress as it is dressing up your daily ensemble of sweats and hoodie."

Some trends never go out of style, and that's certainly the case when it comes to chain jewelry. From the ages of ancient Babylon, Egypt and Greece to today, chain jewelry has lent wearers an easy, fashionable look.

Best of all is the price: For JUST \$29, you can join the ranks of more than 3 million satisfied Stauer clients worldwide. That's what we call our **Stauer Impossible Price!** To get this price, you must **USE THIS CODE: GTN118-01.**

Act now! This necklace has quickly become one of our all-time bestsellers, we only have 2,197 available at this price, and over half have already sold!

Jewelry Specifications:

- 18k yellow gold-finished chains with lobster clasp
- Chain lengths: 15 1/2", 18", 20" plus 2" extender

Golden Trio Necklace

\$199- \$29* + S&P Save \$170

*You must use Insider Offer Code: GTN118-01 to get this price.

1-800-333-2045


Your Insider Offer Code: GTN118-01

Praise for Stauer's chain necklaces

★★★★ "Elegant, beautiful and sophisticated!"

L.H., another happy
 Stauer customer

Stauer Impossible Price NECKLACE ONLY



Stauer, 14101 Southcross Drive W., Ste 155, Dept. GTN118-01, Burnsville, MN 55337 www.stauer.com



GENERAL MANAGER BRAD BIERSTEDT

The Difference Between Conservation and Efficiency

THE TERMS ENERGY conservation and energy efficiency are often used interchangeably, but they have distinct definitions. I like how the U.S. Energy Information Administration differentiates the two based on behavior and technology.

Energy conservation is a behavior—using less energy. To achieve it, consumers have to change their habits: Turn off lights, unplug appliances or opt to use a clothesline instead of a clothes dryer. Conserving energy often means sacrificing something.

While there's great merit in adopting habits that conserve energy, we also have the option to use less energy without having to give up comfort or convenience.

That brings me to the definition of energy efficiency: applying technology to use less energy while getting the same result or service.

Technological advances allow us to automatically perform some actions we used to have to do manually. Because newer appliances are able to do the same tasks with less energy, energy efficiency doesn't necessarily mean going without.

An LED is considered energy efficient because it uses less electricity to produce the same amount of light as an incandescent bulb. In the same way,

Energy Star-rated products are intended to deliver the performance consumers expect while using less energy. Take today's Energy Star-rated refrigerators, for example. They keep food cool with about half as much energy as older models.

Ultimately, energy efficiency may result in energy conservation—or using less energy.

Smart electricity usage is important to Karnes Electric Cooperative because it's beneficial to you, our consumer-members.

For one, using less electricity saves you money on your electric bill simply because you consume less. But it also benefits the co-op as a whole because wholesale power costs fluctuate depending on the time of use.

You see, the cost of power increases during peak hours—typically from 3 to 8 p.m. during the summer. This is energy conservation in action: If members try

their best to use less power during those hours, the cooperative's total wholesale power cost decreases. Those savings are passed along to you.

In addition, those in the electricity industry, including KEC, are trying to find ways to reduce consumption in case of potential electric generation shortfalls in the future. Maintaining energy-conscious habits and adopting energy-efficient technologies now will help us use electricity more wisely down the road.

I encourage you to apply the principles of energy conservation and energy efficiency together. Just because you install an LED in the light fixture on your front porch doesn't mean you should leave it on 24/7. And even if you have an Energy Star-rated clothes dryer, be a good steward and

think twice about running it half-full or during those peak hours.

By combining energy-efficient technology with conservation-minded behavior, you can save electricity and money.



4 Key Factors That Impact Energy Bills

THERE ARE SEVERAL FACTORS that impact the energy bill you pay each month. Because daily costs of living seem to have increased across the board, the factors that affect electricity prices are a timely topic.

Fuel Costs

Before electricity can be delivered to your home, it must first be generated at a power plant or from a renewable source. The cost of fuel fluctuates, which is why you see a power or fuel charge on your monthly bill. This monthly charge covers cost fluctuations without your co-op having to continually restructure electricity rates.

Service Costs

Your bill includes a monthly service charge, which recovers part of the co-op's ongoing investments in poles, wires, meters, system maintenance and additional costs necessary to provide electric service. Supply chain issues and cost increases for basic equipment such as distribution transformers affect your cooperative. The service charge is the same for everyone, and the costs are shared equally across the membership.

Weather

When temperatures soar or dip, your cooling or heating equipment must run longer and at maximum capacity, which can greatly increase your energy use. Extreme temperatures can also affect electricity market prices. When the need for electricity increases due to extreme heat or cold, the price of power typically rises.

Energy Consumption

This is the amount of electricity you use each month to power your home's heating and cooling system, appliances, lighting, electronics, and more. The amount of electricity you consume is measured in kilowatt-hours. You have control over how much energy you use, which can ultimately help manage your monthly costs.

Karnes Electric Cooperative is here to help you, too. Contact us if you have questions about your energy bill or want advice on how to save energy at home.

Karnes Electric Cooperative

CONTACT US

P.O. Box 7, Karnes City, TX 78118 **Toll-Free** 1-888-807-3952 **Web** karnesec.org

General Manager Brad Bierstedt

Board of Directors

Paul T. Brysch Jr., President, District 5
 Clif Royal, Vice President, District 6
 Larry R. Schendel, Secretary-Treasurer, District 1
 Frank A. Geyer Jr., Assistant Secretary-Treasurer, District 3
 L. Scott McClaugherty IV, District 4
 Shirley Hofmann, District 2
 David Ross Nieschwitz, District 7

24/7 Outage Reporting

TOLL-FREE

1-888-807-3952

ONLINE

At karnesec.org using your SmartHub account, or use the SmartHub app on your mobile device.

Please be prepared to provide your account number and meter number.

PAYMENT OPTIONS

- Online or via the SmartHub app
- 24-hour pay-by-phone
- Auto bill pay
- Mail
- In person
- Night drop
- Kiosk

OFFICE LOCATIONS

Open Monday-Friday, 8 a.m.-5 p.m.

Karnes City Headquarters

1800 N. U.S. Highway 181, Karnes City

Pleasanton Member Service Center 1824 W. Goodwin St., Pleasanton

MISSION STATEMENT

Providing quality service to empower communities and improve lives.



Check us out at TexasCoopPower.com/karnes

TEXAS DIVISION OF EMERGENCY MANAGEMENT Hurricane Preparedness Guidelines

Hurricane season is June 1-November 30

If you're under a hurricane warning, find safe shelter right away. When a hurricane is 36 hours from arriving:

- Turn on your TV or radio in order to get the latest weather updates and emergency instructions.
- Restock your emergency preparedness kit. Include food and water sufficient for at least three days, medications, a flashlight, batteries, cash, and first-aid supplies. Learn how to build an emergency kit at ready.gov/build-a-kit.

When a hurricane is 18-36 hours from arriving:

- Bookmark your city or county website for quick access to storm updates and emergency instructions.
- Bring indoors any loose, lightweight objects that could become projectiles in high winds (e.g., patio furniture and garbage cans); anchor objects that are unsafe to bring in (e.g., propane tanks); and trim or remove trees close enough to fall on a building.

When a hurricane is 6-18 hours from arriving:

- Turn on your TV or radio or check your city or county website every 30 minutes for the latest weather updates and emergency instructions.
- Charge your cellphone so you will have a full battery in case you lose power.

When a hurricane is six hours from arriving:

- If you're not in an area that is recommended for evacuation, plan to stay at home or where you are, and let friends and family know where you are.
- Close storm shutters and stay away from windows. Flying glass from broken windows could injure you.
- Turn your refrigerator or freezer to the coldest setting and open only when necessary. If you lose power, food will last longer. Keep a thermometer in the refrigerator to be able to check the food temperature when power is restored.

To stay safe during a hurricane:

- If told to evacuate, do so immediately. Do not drive around barricades.
- If sheltering during high winds, go to a Federal Emergency Management Agency safe room; International Code Council 500 storm shelter; or a small, interior, windowless room or hallway on the lowest floor that is not subject to flooding.
- If trapped in a building by flooding, go to the highest level of the building. Do not climb into a closed attic; you may become trapped by rising floodwaters.

To stay safe after a hurricane:

- ▶ Listen to authorities for information and special instructions.
- Do not touch electrical equipment if it is wet or if you are standing in water. If it is safe to do so, turn off electricity at the main breaker or fuse box to prevent electric shock.
- Avoid wading in floodwaters, which can contain dangerous debris. Underground or downed power lines can also electrically charge the water.

división de administración de emergencias de texas Preparación para huracanes

La temporada de huracanes es del 1 de junio al 30 de noviembre

Cuando un huracán está a 36 horas de llegar:

- Prenda su televisor o radio para obtener las últimas actualizaciones meteorológicas e instrucciones de emergencia.
- Reponga su kit de emergencias. Incluya alimentos y agua suficientes para al menos tres días, medicamentos, una linterna, pilas, dinero en efectivo y suministros de primeros auxilios. Aprenda como construir un kit de emergencia en ready.gov/build-a-kit.

Cuando un huracán está a 18-36 horas de llegar:

- Marque como favorito el sitio web de su ciudad o condado para el acceso rápido de las actualizaciones de tormentas e instrucciones de emergencia.
- Traiga adentro objetos sueltos y ligeros que puedan convertirse en proyectiles con vientos fuertes (por ejemplo, muebles de patio y botes de basura); sujete objetos que no serían seguros para llevar adentro (por ejemplo, tanques de propano); y recorte o retire los árboles que están lo suficientemente cerca como para caer en un edificio.

Cuando un huracán está a 6-18 horas de llegar:

- Encienda su televisor o radio, o visite el sitio web de su ciudad o condado cada 30 minutos para obtener las últimas actualizaciones meteorológicas e instrucciones de emergencia.
- Cargue su teléfono celular para que tenga una batería llena en caso de que pierda energía.

Cuando un huracán está a seis horas de llegar:

- Si no se encuentra en un área recomendada para la evacuación, planifique quedarse en su casa o donde se encuentra y avise a sus amigos y familiares donde se encuentra.
- Cierre las contraventanas y aléjese de las ventanas. Los vidrios que vuelan de las ventanas rotas podrían dañarle.
- Ajuste la temperatura de su refrigerador o congelador a la posición más fría y ábralos solo cuando sea necesario. Si pierde la energía, la comida durará por más tiempo. Mantenga un termómetro en el refrigerador para poder verificar la temperatura de los alimentos cuando se restablezca la energía.

Para mantenerse a salvo durante un huracán:

- Si se le indica que evacue, hágalo inmediatamente. No maneje alrededor de las barricadas.
- Si se refugia durante vientos fuertes, vaya a una habitación segura de la Federal Emergency Management Agency, refugio contra tormentas del International Code Council 500 o una habitación o pasillo pequeña e interior sin ventanas en el piso más bajo que no esté sujeto a inundaciones.
- Si queda atrapado en un edificio por inundación, vaya al nivel más alto del edificio. No suba a un ático cerrado porque usted puede quedar atrapado por las crecientes inundaciones.

Para mantenerse a salvo después de un huracán:

- Escuche a las autoridades para obtener información e instrucciones especiales.
- No toque el equipo eléctrico si está mojado o si está parado en el agua. Si es seguro hacerlo, apague la electricidad en el interruptor principal o en la caja de fusibles para evitar una descarga eléctrica.
- Evite vadear en el agua de la inundación, que puede contener desechos peligrosos. Las líneas eléctricas subterráneas o caídas también pueden cargar el agua eléctricamente.



Become a Fan of Fans

RUNNING INDOOR FANS on hot summer days can help your family stay cool and keep your energy bills manageable.

A few tips:

Running a fan is cheaper than running the air conditioner. If the weather presents you with a comfortable, breezy day, turn the air conditioner off and run floor fans instead.

If you have ceiling fans, run them while the AC is on. Fans don't cool a room; they cool people by moving air around to create a breeze that feels cool on the skin. On warm days, the fan will push air downward if you set the blades to spin counterclockwise. You might even be able to turn the thermostat up a few degrees while the ceiling fans are running—likely 3–4 degrees higher without noticing a difference in your comfort.

If your fans are mounted in windows, don't use them on days when the outdoor air is hotter than the indoor air. Window fans—and your window-mounted air conditioner's fan setting—pull hot outdoor air into the house.

Exhaust fans like the one over your kitchen stove or in the bathroom also help increase the comfort of your home when used correctly. Turn on ventilation fans when cooking steamy food or after showers to remove humidity, which makes the home feel warmer and the air conditioner work harder. Just remember to turn the exhaust fan off after it's removed the humid air and before it begins dispelling your conditioned air.

Remember that your air conditioner has a fan too. Air runs into your cooling system and through an air filter that needs to be changed or cleaned periodically. A clogged filter forces your system to work harder and use more energy. It also can send the dust and allergens it collects right back into your indoor air.

Create a cross-breeze. The only thing better than one fan? Using two fans to cool down a room. Place your two fans in opposite windows to create a cross-breeze. This will direct the airflow from both fans across the room, cooling the air quickly.

Hang wet towels near your fan. If you're working with just one fan, you can still accelerate its power with homemade remedies, such as wet towels or sheets. The water will evaporate and help draw heat away from the air.



MELISSA BRISKO

Corn Salad With Fritos

1 can whole-kernel corn
(15 ounces), drained
½ cup diced red onion
½ cup diced green bell pepper
1 cup grated sharp cheddar cheese

1/2 cup mayonnaise 1/2 bag Chili Cheese Fritos (10.5 ounces), crushed

- **1.** Combine all ingredients except Fritos. (You can do this the night before and refrigerate overnight.)
- 2. Just before serving, fold in Fritos.

SERVES 4-6

COOK'S TIP If you're multiplying this recipe to serve a crowd, use green and red peppers for variety.

Find this and more delicious recipes online at TexasCoopPower.com.

SEAL HOME AIR LEAKS WITH CAULK

Did you know heating and cooling accounts for roughly half of your home's energy use?

Caulking cracks and gaps around windows, doors and spaces around wires (telephone, electrical, cable and gas lines), water spigots and dryer vents can pay off with big energy savings.





PREP: Clean the area where you will be applying the caulk. Remove any dirt, loose paint or old, cracked caulk. Be sure the area is dry before applying new caulk appropriate for your application.



2 LOAD: You will need to pull the plunger all the way back to load the tube of caulk into the barrel of the caulking gun. Next, squeeze the trigger a few times until the plunger makes contact with the tube. Squeeze once or twice more to fill the tip with caulk.



APPLY: To figure out the right amount of caulk needed, experiment with an out-of-the-way section. You may find that you need less caulk than you thought. Hold the gun at a slight angle. Apply steady pressure on the trigger to create a solid stream from the tip, which should be placed 1/2 inch or less from the intended destination of the material. Use just enough caulk to do the job. Use your finger to gently press the caulk into the corner, crack or space.



RELEASE: Once the trigger is fully depressed, allow it to spring back and depress it again. Keep the gun moving while caulk is still coming out of the tip.

5 CLEAN: Use a damp cloth or rag to clean off most of the excess caulk. Use a dry cloth to clean off the rest.

Find more energy-saving tips at karnesec.org.



Your Lightning Questions Answered

LIGHTNING IS ONE of the most erratic and unpredictable characteristics of a thunderstorm. Here are answers to some of the most common questions about lightning:

Who is at greatest risk for lightning strikes?

Men are more likely to be struck by lightning. Most victims are 15-34 years old and frequently work or play outside. Those working in the construction or farming industries are most often struck. But anyone is at risk.

How does lightning cause injuries?

Lightning can cause injuries in various ways, including through:

- Direct strikes, which are often fatal.
- ▶ Contact, when a victim is touching an object that lightning strikes.
- ▶ Side flashes, which occur when lightning bounces or "splashes" off an object and onto a victim.
- ▶ Ground currents that pass from a strike point in the ground to a victim.
- ▶ Streamers, which can come up from objects near the ground.

What happens to the body when lightning strikes?

Blunt trauma, neurological effects such as muscle or eye injuries, skin lesions, burns, and death can result from lightning strikes. About 10% of people struck by lightning die.

What should I do if I see someone get struck?

Call 911 immediately. It's safe to touch a victim who has been struck by lightning.

How can I protect myself from lightning?

If you're outside during a thunderstorm, seek shelter immediately. Do not lie down on the ground or go under a tree. If you're inside during a thunderstorm, follow these safety tips:

- ▶ Stay off corded phones.
- ▶ Don't use computers or electronic equipment.
- ▶ Stay out of the shower and away from plumbing.
- ▶ Stay away from windows and doors.

What kind of shelter is safe during a lightning storm?

The safest location during a thunderstorm is inside a large enclosed structure with plumbing and electrical wiring. These include shopping centers, schools, office buildings and homes. If lightning strikes the building, the plumbing and wiring will conduct the electricity and eventually direct it into the ground. If no substantial buildings are available, then an enclosed metal vehicle with the windows closed is a suitable alternative.

What are my chances of being hit by lightning? About 1 in 500,000.

Can lightning strike the same place twice?

Yes, lightning often strikes the same place repeatedly. Tall, pointy objects are prone to multiple lightning strikes.





An Arts Hub

An innovative space for creators in downtown Lubbock is expanding

STORY AND PHOTO BY ADDIE BROYLES **IF EVERY ARTIST** who came to Lubbock stayed in Lubbock, there wouldn't be enough studio space for them to work.

So says Chad Plunket, the director of the Charles Adams Studio Project, which for the past 10 years has been renting studios to artists in a formerly industrial part of downtown.

Plunket knows how hard it is to stand out in a sea of creative people. The multidisciplinary artist came to Lubbock to earn an undergraduate degree at Texas Tech University in the 1990s and then left for Clemson University in the early 2000s to pursue a Master of Fine Arts in landscape architecture. In 2010, Plunket returned to Lubbock to work with noted gallerist Charles Adams, who wanted to create a downtown space where artists could live and work and open their studios to the public.

"There's so much competition, and this gives [students] a landing place for a bit to get some experience, and then they are more marketable to the

Chad Plunket runs the Charles Adams Studio Project, an innovative live-work studio space for artists in downtown Lubbock.

world," Plunket says.

Adams grew up in the Hub City in the 1940s and '50s loving art and trying to figure out a way to make a living in it. He enrolled at Texas Tech but got kicked out in the 1960s, Plunket says, so he moved to New York City and eventually opened an eponymous gallery on Bleecker Street in 1969.

By the 1980s, Adams returned to Lubbock to open three galleries bearing his name. He sold art in shopping centers, and students who hoped to sell in his gallery one day worked in studios on campus.

During those years, Lubbock didn't have an arts district like the one Adams left in Greenwich Village, but that started to change in 2004, when the Louise Hopkins Underwood Center for the Arts opened in a former fire station near the old railyard in downtown Lubbock.

A few years later, Adams decided to consolidate his galleries into a single location downtown and outfit one of the old buildings into his home. Philanthropist Margaret Talkington, who ran a downtown clothing store called Margaret's, shared Adams' vision for providing housing and studio space for artists, so she made a donation that brought the Charles Adams Studio Project to life in 2011.

The first decade of CASP drew artists who worked with tools that were hard to buy, move and maintain. "You have artists welding in their garage; it's not the safest thing to do," Plunket says. "And a \$12,000 etching press, it's heavy to move."

A printmaking studio at CASP gets a lot of use with workshops for kids and families making holiday cards. Professional printmakers rent studio time. On the other side of the building, where mechanics used to work on police motorcycles, there's a metal studio for blacksmithing, welding and metal fabrication with a foundry and two forges.

In the main building, CASP rents eight studios to working artists—a roster that currently includes Flatlands Dance Theatre, the 806 Collective and painter Kristy Kristinek. "It's an empty room when the artist gets it," Plunket says. "What the artists show in their individual studios is up to them. Once they rent it, it's their space."

Participating artists must agree to open their studios during the city's First Friday Art Trail, a monthly event that draws 7,000 people to the arts district, which now includes dozens of studios as well as restaurants, a brewery and a bookstore.

A few years ago, CASP added four live-work studios in another once-abandoned city building a block away. "They

have 500 square feet of kitchen, laundry, bathroom and living space and 1,100 square feet of studio," Plunket says. "But the catch is that it's one- to two-year leases."

Artists pay between \$500 and \$700 a month. "It's only a year or two and then we force them to leave," Plunket says. "It's intensive and most of them don't want to leave, but to keep it fresh, we have to keep new people coming in."

Among the artists currently living there is Cassandra Trautman, a costume designer and leatherworker who grew up in Austin and San Antonio. With the time she's spent at CASP, she was able to find a way to stay in Lubbock and make art.

"I often get an idea late at night and have to act on it or I can't sleep," Trautman says. "Being in a live-work studio, I'm always just a few steps away from my tools so I don't lose those ideas before I can act on them."

Trautman came to Lubbock for her MFA in theater design in 2015, and she's seen Lubbock's art scene grow tremendously. "There's just so much more now—more physical places but also more collectives of artists and art market groups," she says. "And the new Buddy Holly Hall and Ballet Lubbock building have definitely made the area more noticeable because of its sheer presence from the highway and the art it supports and brings to town."

The \$153 million, 2,290-seat Buddy Holly Hall of Performing Arts and Sciences became a cornerstone of downtown revitalization when it opened in January 2021, just two blocks from CASP's studios.

"It is very cool to see out-of-town guests figure out the area and realize that we've got a lot to offer and more than just the Tech campus here for art and artists," Trautman says.

The next phase for CASP is to add four more live-work studios, as well as apartment spaces for artists who don't need a physical studio or heavy equipment, like poets and playwrights.

Adams, 80, has officially retired from his gallery and CASP, but he still enjoys those First Fridays, the 12 gallery shows that CASP coordinates each year and the annual CASPFest, which takes place in October and is a reunion of sorts for all the artists who have come through the project over the years.

"We've had so many, you can't even keep track of them all anymore," Plunket says. "A lot of them, they get a space here, and now they are all across the country."







We're celebrating our 28th anniversary—we couldn't have done it without you, and we wanted to give you our BIGGEST new customer DISCOUNT.

Until September 30

on windows and doors¹

interest down payments

Call or scan the code to book your Window & Door Diagnosis



512-298-1858

Dallas/Fort Worth 469-606-5229 210-961-9990 432-257-3640

Scan to self-schedule your appointment



TopWindowSolution.com

¹Subject to availability, on a total purchase of 3 or more. 25% discount valid during first appointment only. Cannot be combined with other offers. To qualify for discount offer, initial contact for an appointment must be made and documented on or before 9/30/23 with the purchase then occurring on or before 10/10/23. ²No payments and deferred interest for 12 months available from third-party lenders to well qualified buyers on approved credit only. No Finance Charges will be assessed if promo balance is paid in full in 12 months. Products are marketed, sold and installed (but not manufactured) by Renewal by Andersen retailers, which are independently owned and operated under Central Texas Windows & Doors LLC, d/b/a Renewal by Andersen of Austin and San Antonio. North Texas Windows & Doors LLC, d/b/a Renewal by Andersen of Dallas/Fort Worth and West Texas. See complete information and entity identification at www.rbaguidelines.com. ©2023 Andersen Corporation. ©2023 Lead Surge LLC. All rights reserved.



When Pigs Fly

Billie Jean King did the unthinkable, crushing Bobby Riggs—and notching a win for gender equality—at the Astrodome

BY TOM WIDLOWSKI

YOU HAVE TO PEEL back an almost insufferable layer of hype—garishness, really—to reach the essence of Billie Jean King's victory in the so-called Battle of the Sexes 50 years ago this month in Houston. In truth, you have to peel back the calendar by 12 months—to King's bold shot across the bow, when she decried the disparity in prize money between men and women.

First the hype. Bobby Riggs, a tennis star in the 1940s who later became a shameless promoter, declared no woman could beat him. Not even King, who by the summer of 1973 had already won 31 of her 39 career grand slam titles. King, 29, accepted the challenge, even agreeing to

play by men's rules—best of five sets, as opposed to women's best of three.

So on September 20, 1973, four shirtless members of the Rice University men's track team carried King on a litter, à la Cleopatra, onto a tennis court set up inside the 8-year-old Astrodome. Riggs, a self-proclaimed chauvinist wearing a warmup jacket that said Sugar Daddy, entered in a rickshaw pulled by models.

King, as if to state the obvious, presented Riggs with a gift of a baby pig.

When the bluster subsided, the 30,472 in attendance, joined by some 90 million TV viewers worldwide—a tennis record that still stands—settled in for a sports contest. Except it was no contest.

Billie Jean King enters the Battle of the Sexes on a throne. She soon assumed a broader reign in the sports world.

King dominated Riggs, 55 years old and out of shape. When she won the first set, the women in the Astrodome gave her a standing ovation. In short order, she won the next two sets. After the final point, King tossed her racket into the air, and Riggs hopped the net and whispered into her ear, "I underestimated you."

That was hardly news to King.

It took an act of Congress to start leveling the playing field for women. Title IX, signed into law in June 1972, heralded a promise of more opportunities for women in sports.

And yet, in September 1972, after King captured the U.S. Open title, she denounced her most unequal prize money in a press conference. She won \$10,000, while the men's champion, Ilie Năstase, got \$25,000.

"This was ridiculous, so I said, 'I don't think the women are going to be back next year. We're not going to be back in 1973 unless we get equal prize money,' " King recalled years later.

Her firm stand paid off. A year later, just weeks before the Battle of the Sexes at the Astrodome, the U.S. Open started paying women the same as men.

In the 50 years since shutting down—and shutting up—Riggs, King has become a leading advocate for women and LGBTQ+ people. She became the first female athlete awarded the Presidential Medal of Freedom, in 2009.

Through a 2023 lens, the spectacle at the Astrodome might seem more tiresome than outrageous. To King, being at the forefront of a social uprising in 1972 and 1973 was simply tiring.

"It was a huge year, a pivotal year for tennis and for women in general," King told *USA Today* columnist Christine Brennan. "I just remember being exhausted all the time. As I've said before, when I sleep in now, I'm still catching up from the 1970s."

No-Bake Desserts

Skip the oven but not the indulgence with these grand finales

BY VIANNEY RODRIGUEZ, FOOD EDITOR

Who says cheesecake must be complicated? This no-bake apple cheesecake is creamy and delicious and combines two favorite desserts—apple pie and cheesecake—into one outstanding treat.

Mini Apple Cheesecakes

- 3 tablespoons unsalted butter
- 2 large apples, peeled, cored and diced
- 1/4 cup brown sugar
- 1 teaspoon ground cinnamon
- 2 teaspoons cornstarch
- 1 package cream cheese (8 ounces), room temperature
- 1 can sweetened condensed milk (14 ounces)
- 1/4 cup lemon juice
- 1 teaspoon vanilla extract
- 6 pre-made mini graham cracker pie crusts
- 1. Melt butter in a skillet over mediumhigh heat. Add the diced apples and brown sugar. Sauté until apples begin to soften. Add cinnamon and cornstarch and stir and simmer until apples are tender. Remove from heat and allow to cool completely.
- 2. Beat cream cheese until smooth. Add sweetened condensed milk and continue beating, scraping down sides of the bowl until well-mixed. Stir in lemon juice and vanilla.
- **3.** Spoon cheesecake filling into graham cracker crusts. Chill in fridge until firm, about an hour, and serve topped with apple mixture.

SERVES 6

Follow Vianney Rodriguez while she cooks in Cocina Gris at sweetlifebake.com, where she features a recipe for No-Bake Concha Truffles.





Ambrosia

DEBORAH ANDERSON COSERV

Anderson shares her version of the classic Southern dessert, ambrosia, a tropical fruit salad that can be whipped up in 10 minutes.

- 1 container frozen whipped topping (8 ounces), thawed
- 3 cans tropical fruit (15 ounces each), drained
- 2 cups mini multicolored marshmallows
- 1½ cups shredded sweetened coconut
- **1.** Combine all ingredients. Mix well. Chill until ready to serve.

SERVES 6

Frozen Peanut Butter Banana Pie

JAN BOX TRINITY VALLEY EC

Frozen peanut butter banana pie is an easy-to-make dessert—no oven required. Layers of hot fudge, peanut butter, whipped topping, bananas and chocolate atop a sugar cookie crust make for the perfect ending to any meal.

2 cups crushed sugar cookies4 tablespoons (½ stick) butter, melted1 jar hot fudge topping (11.75 ounces),warmed

CONTINUED >

\$500 WINNER

Chocolate Éclair Dessert

BRENDA HEINRICH MIDSOUTH EC



All the deliciousness of an éclair with no baking. Luxurious layers of pudding, graham crackers and whipped topping finished with a chocolate glaze make for one amazing dessert.

SERVES 8-12



- 2 tablespoons (1/4 stick) butter, room temperature, for the pan
- 1 box graham crackers (14.4 ounces)
- 2 packages instant French vanilla pudding mix (3.25 ounces each)
- 31/2 cups milk, divided use
- 1 container frozen whipped topping (8 ounces), thawed
- 2 cups sugar
- 3 cup unsweetened cocoa powder
- 4 tablespoons (½ stick) butter
- 2 teaspoons vanilla extract
- **1.** Coat the bottom of a 9-by-13-inch pan with butter.
- **2.** Line the bottom of the pan with $\frac{1}{3}$ of the graham crackers.
- **3.** In a large bowl, use an electric mixer to combine the pudding mix with 3 cups milk. Beat at medium speed for 2 minutes.
- **4.** Gently fold in whipped topping. Pour half the pudding mixture over the graham crackers.
- **5.** Layer another 1/3 of the graham crackers and the remaining pudding mixture, then top with the remaining graham crackers.
- **6.** In a saucepan, combine sugar, cocoa and remaining ½ cup milk. Bring to a boil. Boil 1 minute.
- 7. Remove cocoa mixture from heat and add butter and vanilla. Mix well and allow to cool. Pour the chocolate sauce over the graham cracker layer.
- 8. Refrigerate overnight until set.



CHOCOLATE DUE SEPTEMBER 10

We're looking for your choicest chocolate recipe—cake, brownie, whatever. Submit your best online by September 10 for a chance to win \$500.



RECIPES CONTINUED

- 1 package cream cheese (8 ounces), room temperature
- 1 cup peanut butter
- 11/4 cups powdered sugar
- 1 container frozen whipped topping (16 ounces), thawed, divided use
- 3 bananas, sliced 1/4-inch thick
- 1 cup chocolate syrup
- **1.** Mix together sugar cookies and butter and press into the bottom of a greased 9-inch springform pan.
- **2.** Pour warmed fudge topping over the crust.
- **3.** Blend cream cheese and peanut butter until smooth. Mix in powdered sugar until combined then fold in ¾ of the whipped topping.
- **4.** Spoon mixture over fudge topping, spreading evenly.
- 5. Top with sliced bananas
- **6.** Top with remaining whipped topping, spreading evenly.
- 7. Freeze 8 hours.



- **8.** Allow pie to sit at room temperature 15 minutes before slicing. Run a knife around edge of pan and remove the outer ring.
- 9. Serve drizzled with chocolate syrup.

SERVES 12

We have more than 1,000 recipes in our online archive, including desserts galore. Check out our website to find other options for delicious desserts.

Trust the Crust

BY VIANNEY RODRIGUEZ

My favorite part of a no-bake dessert is the crust. Think beyond the OG—graham crackers. Here are five tasty options that make a perfect base for any no-bake dessert:

Shortbread: For an extra buttery base, crumble up shortbread cookies and top with whipped cream.

Chocolate chip cookies: Kids and adults will love this chocolatestudded crust.

Gingersnap cookies: Gingersnaps add a touch of spice to a sweet treat.

Pretzels: Salty and sweet pretzels make any citrus dessert sing—and zing.

Cereal: Your favorite childhood bowl of cereal transformed into a crust pleases palates of all ages.



Cast-Iron Cookware


Giveaway Contest

Enter today for your chance to win an heirloom-quality, handcrafted No. 14 "Comal" griddle or No. 12 skillet from Fredericksburg Cast Iron Co.

III Enter Today

TexasCoopPower.com/contests





- 5X THE POWER of a handheld trimmer
- TRIM precisely without arm fatigue
- MOW where a bladed mower can't
- TOUGHEST trimmer cord available

DRtrimmer.com







- ♦ THE MOST COST-EFFECTIVE GREEN SOLUTION
- ♦ LATEST TECHNOLOGY & ALL-IN-ONE DESIGN
- ♦ BATTERY STORAGE AND PROPANE BACKUP
- ♦ ELIGIBLE FOR THE 30% FEDERAL TAX CREDIT
















Advertise in *Texas Co-op Power* Marketplace Elaine Sproull (512) 486-6251 advertising@TexasCoopPower.com

HIT THE ROAD



Mysterious Markings

Native drawings in aptly named Paint Rock offer intriguing clues

BY CHET GARNER

I WAS EXCITED. It was a crisp spring day, and I was about to see the famous painted rocks of Paint Rock. I watched my phone GPS like a hawk as it led me to the town and then past it. "Hmm, that's strange," I thought but kept my eyes on the lookout for a visitors center or giant sign marking the largest collection of pictographs in North America.

"You've passed your destination," taunted my GPS. What? I didn't see a thing. I turned around and realized I missed a small gate sign marking the entrance to Campbell Ranch. This hidden gem was especially hidden.

I entered the property and met Kay Campbell, who at 96 still greets visitors and shares the story of the ancient markings on her family's land. Campbell's grandfather was an archaeologist and visited Texas in the 1870s in search of Native American artifacts. Near the Concho River, he found 1,500 pictographs on a rocky bluff overlooking the river valley. He purchased the land and began his research.

The drawings range in size from single figures to full shields. They depict people, animals and battles in multiple colors, but most are burnt red, created on rocks hauled in from miles away. In the 1990s observers realized that on certain days, like the summer solstice, shadows created by the rocky overhangs added additional shapes on top of the paintings. I was fascinated.

Many scientists believe this area served as an annual meeting ground for Apache, Comanche, Jumano and Tonkawa tribes. Over hundreds of years, they would meet, paint and celebrate the year. Much about their traditions is unknown, but I loved the thought of standing on perhaps the oldest family reunion grounds in Texas. ■

ABOVE Bill Campbell shows Chet around the pictographs at Paint Rock.

Join Chet as he visits the tribal meeting ground in the video on our website. And see all his Texplorations on *The Daytripper* on PBS.



Know Before You Go

Call ahead or check an event's website for scheduling details, and check our website for many more upcoming events.

SEPTEMBER

08

Wimberley [8–9] Wings Over Wimberley, (269) 290-5001, wingsoverwimberley.com

09

Rosenberg Ride to Rosenberg Car Show, (713) 502-3168, rosenbergartsalliance.com

10

Yorktown Holy Cross Festival, (361) 564-2893, holycrossyorktown.net

Gainesville [10–17]
Gainesville Area Visual
Arts Fall Art Exhibition,
(940) 613-6939,
gainesvilleareavisualarts.org

16

Seguin [16–17] St. James Catholic Church Classic Car Show and Festival, (830) 379-1796, saintjamescc.org

18

Kerrville [18–23] Paint Kerrville! Outdoor Painters Event, (830) 895-2911, kacckerrville.com

22

Glen Rose [22–23] Wine and Art Festival, (817) 291-8367, glenrosewineandartfestival.org

Sulphur Springs [22–23] Lone Star Heritage Quilt Guild Show, (209) 509–9522, sulphurspringstxquilts.com

23

Lakehills Medina Lake Cajun Festival, (830) 460-0600, cajunfestival-medinalake.com

Ingram [23–24] Texas Arts and Crafts Fair, (830) 367-5121, txartsandcraftsfair.com 24

Lakeway Arts in the Afternoon: Balcones Community Orchestra, (512) 261-1010, lakewayartsdistrict.com

Meyersville Sts. Peter & Paul Catholic Church Barbecue and Raffle, (361) 275-3868, catholiccommunityofcuero.org

Serbin Wendish Fest, (979) 366-2441, texaswendish.org

29

Fairfield [29–30] Big T Memorial State Championship BBQ Cookoff, (469) 383-8355, bigtmemorial.com

Giddings [29–30] Texas Word Wrangler Book Festival, (979) 542-2716, www.giddingspubliclibrary.org

30

Winnsboro Cowboy Music and Poetry Gathering, (903) 342-0686, winnsboro centerforthearts.com

OCTOBER

06

Los Fresnos [6-7] Narciso Martinez Conjunto Festival, (956) 367-0335, narciso martinezculturalartscenter.org

Corpus Christi [6–28] Dimension L, (361) 884-6406, artcentercc.org

07

Bowie Chicken and Bread Days Heritage Festival, (940) 872-6246, cityofbowietx.com

Jonestown Night Sky Advocacy Star Party, (512) 267-2011, jtownnightsky.com

Marble Falls Main Street Car Show, (830) 220-4489, highlandlakeskiwanis.org

W Submit Your Event

We pick events for the magazine directly from TexasCoopPower.com. Submit your December event by October 1, and it just might be featured in this calendar.



FREDERICKSBURG

FOODSWINE test



Saturday, October 28
Noon-7pm
22 Texas wineries • Texas specialty booths

Prize pull and amazing auction

Toe-tapping music • Food concessionaires

Texas craft beer • Gargantuan grape toss

Downtown Market Square

Plus three special events: Oct. 26 - Messina Hof Hill

Country; Oct. 27 - Becker Vineyards and

Oct. 28 - Marktplatz Patron Brunch

... in Fredericksburg, Texas!
www.fbgfoodandwinefest.com





From \$129 per month!

- Lifetime Warranty
- Custom Sizes Available
- 100% Financing Available
- A+ BBB Rating
- Good Contractors List

Tubs and Showers Made in America
Visit Our Texas Showroom

bestbuywalkintubs.com • 682-205-3532 • 888-825-2362



New for 2023-the Morgan Silver Dollar Is BACK! 99.9% Silver, Legal Tender, Extremely Limited Availability!

The Morgan Silver Dollar-originally minted from 1878 to 1904, then again in 1921—is the most popular vintage Silver Dollar in the world. Coin experts estimate that as few as 15% of all vintage Morgans still exist, due to the ravages of time, along with mass-meltings by the U.S. Government.

The entire market was thrilled when the U.S. Mint brought the Morgan Silver Dollar back in 2021, in honor of the popular, vintage coin's 100th anniversary.

Legal Tender, Struck in 99.9% Fine Silver

The program was a huge success, and the relatively small mintage instantly sold out at the mint. Buyers loved the fact that these new coins were the first legal-tender Morgans in 100 years, and that they were struck in 99.9% fine silverinstead of the 90% silver/10% copper alloy of the originals.

But with only 175,000 coins struck, many buyers were left empty-handed, and frustrated by the instant sell-out. If you were able to acquire a 2021 for the 100th anniversarycongratulations!

Then—An Unplanned One-Year Hiatus

Then last year, the entire market was left empty-handed because—although these modern Morgans were intended to be an annual release—the U.S. Mint was caught off-guard by the global shortage of the silver blanks required to strike the coins, and cancelled the 2022 release! No silver? No Morgans!

NOW for 2023—Legal-Tender Morgan Silver Dollars Are Back. But Mintages Are Low!

Now this year, 99.9% silver, legal-tender Morgan Silver Dollars are once again available to silver buyers, Morgan enthusiasts and collectors—while they last! Though somewhat larger than last year, this year's 275,000 authorized mintage is still a crazy low number—especially when you consider all the pent-up anticipation and demand caused by the quick sell-out of the 2021 Morgans, and the fact the program was cancelled last year.

Very Limited. Don't Miss Out!

Add these bright, shiny, new legal-tender 2023 Morgan Silver Dollars, struck in 99.9% Silver, to your collection now! To secure yours, call 1-888-395-3219 right now, or scan the QR code below to order online, because these-WILL NOT LAST!

Order Now! Free \$25 Bonus Pack and Free Shipping!

When you order now, you'll receive a BONUS, new and improved Patriots Pack, valued at \$25, FREE with your order. Plus, you'll also get FREE Shipping! Order now because these will absolutely disappear quickly!

FREE SHIPPING! Limited time only. Standard domestic shipping only. Not valid on previous purchases.

2 EASY WAYS TO ORDER: CALL TOLL FREE OR GO ONLINE

1-888-395-3219 Offer Code NSD419-04 Please mention this code when you call.

Representatives are able to take your calls from 8am-8pm M-F. 9am-7pm Sat and Sun Central Time

To order online, place phone camera over QR code to scan or use link below:

www.govmint.com/nsd



GovMint.com • 1300 Corporate Center Curve, Dept. NSD419-04, Eagan, MN 55121





Night Sky

Turn your eyes to the skies and behold the heavenly wonders. They say the stars at night are big and bright in Texas. Let's space out a while and see for ourselves.

CURATED BY GRACE FULTZ



1 MARK BONAME JACKSON EC

If you look closely at the Milky Way, you'll see a horse formation called the Dark Horse Nebula.

2 MIKE PRESTIGIACOMO BARTLETT EC

"A sudden display of colors, like fireworks on the Fourth of July, burst overhead near the Big Dipper asterism, which can still be seen."

3 JAY HOBBS PEDERNALES EC

"A barn light is a welcoming sight for livestock in Johnson City."

4 MARK HOLLY BANDERA EC

"It was a cold night, but I just couldn't miss photographing this rare event, the super blood wolf moon eclipse."



Upcoming Contests

DUE SEP 10 Local Landmarks
DUE OCT 10 Vibrant Color
DUE NOV 10 Architecture



Enter online at TexasCoopPower.com/contests.

See Focus on Texas on our website for more Night Sky photos from readers.









Pam LeBlanc leaps for joy when she finds a natural body of water.

I like living my life a little out of bounds, so I count all these things as positives. They make swimming feel a little less civilized and more like a daring adventure.

For years, when I worked as a staff writer at the *Austin-American Statesman*, I crisscrossed Barton Springs Pool in Austin at noon once a week. Sometimes I'd watch cormorants dive deep into the blue-green depths, hunting for lunch. I'd see crawfish prowl the mucky bottom and thumb-sized silvery fish swirl beneath limestone ledges.

What's the appeal? No chlorine, for one. My eyes don't turn red and sting after too much time in a natural swimming hole. I don't mind getting dirty, and I like to observe the native life. In a secluded setting, I also can't resist skinny-dipping, a pastime generally frowned upon at public pools but perfectly acceptable during backpacking trips into the wilderness.

For me, wilder is better.

I've leaped into the gin-clear waters of the Devils and Pecos rivers in West Texas, swam in all seven of the Highland Lakes, and soaked in a fern-lined stretch of the Blanco River that reminds me of Shangri-La. I've swum alongside dolphins in Hawaii, whale sharks in Mexico and humpback whales in the Dominican Republic.

During a relay swim race across Lake Tahoe, I got distracted watching shafts of light flicker into the 1,644-foot depths. Once I swam, as one-half of a two-woman team, a combined 28.5 miles around Manhattan Island—up the East River, through the Harlem River and down the Hudson River. (Each one had its own distinctive flavor, as my partner says.)

I don't care if I can't see the bottom. I don't mind if a minnow nips my toes. Some days, I almost expect a mermaid to rise from the blue, and that would be OK, too. To me, swimming is like getting a full-body hug from Mother Nature. And I love hugs.

Wild Blue Yonder

Swimming in cement?
Give me seaweed and sand

BY PAM LEBLANC

FOUR OR FIVE mornings each week, I glide back and forth across what Jethro Bodine of the 1960s sitcom *The Beverly Hillbillies* would describe as a cement pond.

As much as I appreciate these swim practices, led by a coach who stands on deck and hollers instructions that keep me healthy and fit, I prefer a wild swim over a dip in a blue rectangle of chlorinated water any day.

Wild swims—in rivers, lakes and oceans—come with undulating aquatic plants, squishy mud and rogue waves. Sometimes they include appearances by aquatic creatures like fish and turtles or even snakes and sharks. There are no formal black stripes or lines of buoys to ensure straight swimming, and flip turns are all but impossible.



RECHARGEABLE In-Your-Ear Hearing Aid



REG \$299.98 ONLY Each When You Buy a Pair

PLUS FREE SHIPPING **Limited Time Only!**

Everything you need in a hearing aid... **EXCEPT THE HIGH PRICE!**

How can a rechargeable hearing aid that fits inside your ear and costs only \$14999 be every bit as good as one that sells for \$2,400 or more?

The answer: Although tremendous strides have been made in Hearing Aid Technology, those cost reductions have not been passed on to you. Until now...

The MDHearing™ NEO uses the same kind of technology incorporated into hearing aids that cost thousands more at a small fraction of the price. Satisfied MDHearing customers agree: High-quality, digital, FDA-registered rechargeable hearing aids don't have to cost a fortune. **NEO** is a medical-grade, digital, rechargeable hearing aid offering sophistication and high performance; and works right out of the box with no time consuming "adjustment" appointments. You can contact a licensed hearing specialist conveniently online or by phone — even after your purchase at no cost. No other company provides such extensive support. Now that you know...why pay more?

PLUS... It fits inside your ear.

CHARGE AT NIGHT AND GO ALL DAY



45-DAY RISK-FREE TRIAL!

If you are not completely satisfied with your hearing aids, return them within 45 days for a FULL REFUND! For the Lowest Price Call

-800-761-6093

www.TryMDNeo.com



Over 7,000

Use Code **GZ49** and get **FREE** Shipping



Proudly designed in America and supported by US audiologists



Protection and Style all with One Roof.

MUELLER METAL ROOFING



Beauty, strength, and durability are what you get with a Mueller metal roof. Select from over 30 designer colors and various panel styles to complement your home. Protection and curb appeal from a company you can trust.

MUELLER, INC.
METAL BUILDINGS, ROOFING & COMPONENTS