



BUY 1 GET 1
FREE

REG \$299.98 ONLY Each When You Buy a Pair

PLUS FREE SHIPPING **Limited Time Only!**

How can a rechargeable hearing aid that fits inside your ear and costs only \$14999 be every bit as good as one that sells for \$2,400 or more?

The answer: Although tremendous strides have been made in Hearing Aid Technology, those cost reductions have not been passed on to you. Until now...

The MDHearing™ NEO uses the same kind of technology incorporated into hearing aids that cost thousands more at a small fraction of the price. Over 800,000 satisfied MDHearing customers agree: High-quality, digital, FDA-registered rechargeable hearing aids don't have to cost a fortune. **NEO** is a medical-grade, digital. rechargeable hearing aid offering sophistication and high performance; and works right out of the box with no time consuming "adjustment" appointments. You can contact a licensed hearing specialist conveniently online or by phone — even after your purchase at no cost. No other company provides such extensive support. Now that you know...why pay more?

PLUS... It fits inside your ear.

"I was amazed! Sounds I hadn't heard in years came back to me!"

- Don W., Sherman, TX

CHARGE AT NIGHT AND



45-DAY RISK-FREE TRIAL!

If you are not completely satisfied with your hearing aids, return them within 45 days for a FULL REFUND! For the Lowest Price Call

www.TryMDNeo.com



Use Code GX55 and get **FREE** Shipping



Proudly designed in America and supported by US audiologists





Texas Coop Power

July 2023



06 'I Love All the Love Here'

Camp CAMP has fostered community and joy for decades.

Story and photos by Julia Robinson

Sleeping Giants

Henry Trost's handsome and historic hotels remain welcome West Texas oases.

By Pam LeBlanc

Currents
The latest buzz

TCP Talk
Readers respond

Co-op News
Information
plus energy
and safety
tips from your
cooperative

Footnotes in
Texas History
Second Sacking
of San Antonio
By W.F. Strong

TCP Kitchen
Garden Bounty
By Vianney
Rodriguez

Hit the Road
One Weird Wonder
By Chet Garner


Focus on Texas
Photo Contest:
Waterfalls

Observations
Honest-toGoodness Veggies
By Mike Leggett

ON THE COVER
Jacob enjoys the big swing at
Camp CAMP—Children's Association for Maximum Potential.
Photo by Julia Robinson
ABOVE
Hotel El Capitan's inviting lobby.

Photo courtesy Hotel El Capitan

TEXASCOOPPOWER.COM



Ascending Over Arizona

ABILENE'S ARIELLE ASH led the first-ever all-female flyover at the end of the national anthem at the Super Bowl in February.

Ash, a lieutenant in the Navy and a graduate of Texas Tech University, piloted an F/A-18F Super Hornet.

The four-aircraft flyover commemorated 50 years of female pilots in the U.S. Navy. Women were first admitted to Navy flight school in 1973.



Skeeter Bleeders

Rice University bioengineers have teamed with other experts to study the bloodsucking behavior of mosquitoes using patches of synthetic skin made with a 3D printer, eliminating the need for human volunteers.

@ Contests and More

ENTER CONTESTS AT TEXASCOOPPOWER.COM



\$500 RECIPE CONTEST

Slow Cooker

FOCUS ON TEXAS PHOTOS

Golden Hour

TEXAS GULF SHRIMP GIVEAWAY

Two readers will each win 5 pounds of wild-caught Texas shrimp. Enter now to win.

FINISH THIS SENTENCE

Darkness is only scary when ...

Tell us how you would finish that sentence. Email your short responses to letters@TexasCoopPower.com or comment on our Facebook post. Include your co-op and town.

Here are some of the responses to our May prompt: **Mom always said** ...

Because I said so!

POLLY HALE PEDERNALES EC BLANCO

Kill them with kindness.

PHYLLIS SUTTLE MIDSOUTH EC IOLA

The only teeth you need to floss are the ones you want to keep. (She lived to 102 and had all her own teeth.)

KATHRYN SHELTON WISE EC PARADISE

Make your words soft and sweet just in case you have to eat them.

GARY L. RAYBON GENERAL MANAGER/CEO WHARTON COUNTY EC

Visit our website to see more responses.

July 11 Cow Appreciation Day

Texas has more reasons to celebrate than any other state. With about 12.5 million head of cattle, we have almost twice as many as the next most-populous state, Nebraska.



Berry Burst Pavlova

Wow! The whole family loved it, which is miraculous. My granddaughter says that's what she wants for her birthday cake every year—for the rest of her life. She's 24."

MARY RILEY **BRYAN TEXAS UTILITIES** COLLEGE STATION

A Vanishing Tongue

Auf Wiedersehen [May 2023] was a bittersweet read. Less than a week earlier, in the Fredericksburg Standard-Radio Post, it was reported that upperlevel studies in German would no longer be offered at the high school, as only half of the minimum registrants required to offer the classes had signed up. How sad.

The UT project participants certainly have their work cut out for them.

Françoise Wilson Central Texas EC Gillespie County

I grew up in Fredericksburg hearing Spanish (or Tex-Mex), English and Texas German. Talk about confused. When I moved, someone asked if I was from Fredericksburg. How did you know?, I asked. Your accent.

Julie Ausbrook Via Facebook



In Texas and Beyond

The assertion that if you can learn to surf the sloppy chop in Texas, you can surf just about anywhere is true, as I have been able to surf in California, Mexico, Hawaii and Japan [Surf Your Turf, May 2023].

But I must point out that Brad Lomax's partner in the Texas Surf Museum was Pat Magee (not McGee). If you look at the background in the photo of Brad Lomax, that's Pat surfing in the blue trunks to Lomax's right.

Joe Bonorden Pedernales EC Canyon Lake

Recalling Kitty Hawk

Although I didn't serve aboard the Kitty Hawk, I was deployed in its battle group in 1984 while serving aboard the USS Long Beach, and we were there in the Sea of Japan on March 21, 1984, when the collision with the Soviet nuclear submarine occurred [Breaking Up, February 2023]. I have a photo of that damaged Soviet sub in my home office. Thank you for the well-deserved remembrance.

Thomas Mueller Fayette EC Rutersville

TCP WRITE TO US

letters@TexasCoopPower.com

Editor, Texas Co-op Power 1122 Colorado St., 24th Floor Austin, TX 78701

Please include your electric co-op and town. Letters may be edited for clarity and length.

TEXAS ELECTRIC COOPERATIVES **BOARD OF DIRECTORS**

Chair Kelly Lankford, San Angelo Vice Chair Neil Hesse, Muenster

Secretary-Treasurer Avan Irani, Robstown

Board Members Dale Ancell, Lubbock Julie Parsley, Johnson City Doug Turk, Livingston Brandon Young, McGregor

PRESIDENT/CEO Mike Williams, Austin

COMMUNICATIONS & MEMBER SERVICES COMMITTEE

Mike Ables, Bellville • Matt Bentke, Bastrop Marty Haught, Burleson • Gary Miller, Bryan Zac Perkins, Hooker, Oklahoma John Ed Shinpaugh, Bonham Rob Walker, Gilmer • Buff Whitten, Eldorado

MAGAZINE STAFF

Vice President, Communications & Member Services Martin Bevins **Editor** Chris Burrows

Associate Editor Tom Widlowski Production Manager Karen Nejtek Creative Manager Andy Doughty

Advertising Manager Elaine Sproull Communications Specialist Jéden Clark Communications Specialist Alex Dal Santo

Print Production Specialist Grace Fultz Digital Media Specialist Caytlyn Phillips Senior Communications Specialist

Jessica Ridge Food Editor Vianney Rodriguez Senior Designer Jane Sharpe **Proofreader** Suzanne Featherston

TEXAS CO-OP POWER Volume 80, Number 1 (USPS 540-560). *Texas Co-op Power* is published monthly by Texas Electric Cooperatives. Periodical postage paid at Austin, TX, and at additional of-fices. TEC is the statewide association represent-ing 76 electric cooperatives. Texas Co-op Power's website is TexasCoopPower.com. Call (512) 454-0311 or email editor@TexasCoopPower.com.

SUBSCRIPTIONS Subscription price is \$4.44 per year for individual members of subscribing cooperatives and is paid from equity accruing to the member. If you are not a member of a sub-scribing cooperative, you can purchase an an subscription at the nonmember rate of \$7.50. Co-op members: Please notify your co-op of address changes or other subscription requests

POSTMASTER Send address changes to Texas POSI MASTER Send address changes to *Texas* Co-op Power (USPS 540-560), 1122 Colorado St., 24th Floor, Austin, TX 78701. Please enclose label from this copy of *Texas Co-op Power* showing old address and key numbers.

ADVERTISING Contact Elaine Sproull at (512) 486-6251 or esproull@texas-ec.org for informa tion about purchasing display ad space in Texas Co-op Power and/or in our 26 sister publications in other states. Advertisements in Texas Co-op Power are paid solicitations. The publisher neither endorses nor guarantees in any manner any product or company included in this publication.

COPYRIGHT All content © 2023 Texas Electric Cooperatives Inc. All rights reserved. Reproduc-tion of this issue or any portion of it is expressly prohibited without written permission. Willie Wired-hand © 2023 National Rural Electric Cooperative



Texas Electric Cooperatives









'I Love All the Love Here'







6 TEXAS CO-OP POWER JULY 2023 TEXASCOOPPOWER.COM

A treasured Hill Country summer camp fosters community and joy



t was 44 years ago when Dr. Chris Plauche wrote a letter clearing one of her pediatric patients to take part in summer camp. The child wanted to ride a horse that summer. But Plauche was devastated to learn that her patient was denied entry anyway. So she, along with other doctors and health care professionals, took 32 children with disabilities for a weekend camp experience themselves.

"It was 1979, so it was before the Americans with Disabilities Act and nothing was accessible and it rained all weekend," Brandon Briery says. "But they pushed wheelchairs through the mud and rode horses and canoed in the rain and had the time of their lives."

The physicians knew that couldn't be a one-time experience.

More than four decades later, participants are still having the time of their lives at Camp CAMP—Children's Association for Maximum Potential—nestled along the Guadalupe River in Center Point. It's a special kind of summer camp that changes lives. Located on a sprawling property about 55 miles northwest of San Antonio, Camp CAMP is a haven for visitors of all abilities, offering them the opportunity to make lifelong friendships, gain independence and have fun. Last year it served more than 1,400 children and adults with weeklong summer camp sessions, respite weekends for caregivers and family retreats.

Nobody Is Invisible

t's a warm cloudless morning, and parents are dropping off their kids for a CAMP weekend. After the COVID tests and medical briefings, each camper is paired with a counselor and assigned a cabin.

Hugs and high-fives abound because many campers and counselors know each other already. One camper-counselor pair plays basketball; others bring out coloring books. Over in the "swing-zebo," several campers sway in the circle of porch swings, a popular spot for those with autism or other sensory processing disorders for whom swinging is a soothing activity.

Camp CAMP was designed to be fully accessible, with wheelchair ramps, accommodating bathrooms and specialized equipment that allow campers with physical disabilities to fully participate. During the summer, more than 70 counselors, many of whom are college students or recent graduates, receive extensive training to work with the campers. More than 100 health care staff are on-site to administer medications, provide overnight care and ensure the safety of participants. Dedicated volunteers return year after year to help as well.

Gia Barrera, a 16-year-old assistant cabin counselor, started out as one of those volunteers and made the transition to full-time staff last summer. She is sitting with Erin, a camper in her early 20s who is nonverbal but communicates with smiles, vocalizations and touch. Erin rocks back and forth as they eat lunch and plan out the afternoon.

"Camp is for the camper," Barrera says. "They have complete autonomy over any decision they want to make." For some, that means no formal activities at all, if that's what they desire.

One of Barrera's campers last summer wanted to make friendship bracelets all day. Another camper who loves machines spent hours with her in the laundry room, watching the spin cycle. "Working here gives you a greater understanding of everything," she says. "It puts a lot of things into perspective for you. I love all the love here."

CAMP's mission is simple: to strengthen and inspire individuals with disabilities and those who care for them through recreation education. Campers are 5–55 years old with mild to severe medical conditions, including physical, intellectual and developmental disabilities. Some campers require breathing assistance, others have Down syndrome, cerebral palsy or autism spectrum disorder. But at CAMP, everyone is simply a camper.

OPPOSITE At Camp CAMP in Center Point, campers and counselors bond over activities that include archery, field sports, outdoor cooking and canoeing. ABOVE Savannah, left, and Audrey share a moment on a swing.



Every activity, including swimming and horseback riding, is adaptable to each person's needs so they all can have fun. Crafts, field sports, canoeing, outdoor cooking, an evening dance party and the big swing, which suspends campers in a harness attached to utility poles, offer a variety of adventures.

First up today is archery, where Michael Maffei, assistant camp director, greets campers as they line wooden bleachers. Maffei first attended as a camper back in 2003, so he knows how special the place can be.

He spent his early working life in the private sector but felt something was missing when he rejoined CAMP as an employee. "In the second hour of being in a full-time role here, I helped a young man named Soren shoot a bullseye," Maffei says. "He was so excited he just vibrated like a teakettle that was about to erupt. In that moment, I had more fulfillment and job satisfaction in my second hour at camp than in the four previous years."

Down at the canoe launch, staff members gently place Cassie into a supportive chair cradled by one of her counselors. She is unable to use her limbs and is nonverbal, but it's clear she loves being on the water.

As the boat is launched into the Guadalupe River, a relaxed smile spreads across her face. Two counselors paddle her downstream and back again—a simple journey that most people would take for granted.

"There are so many times out there in the cold, cruel world that the disabled either get overlooked, purposefully left out, unintentionally left out or they're just invisible," says Briery, CAMP's chief program officer. "CAMP isn't about the buildings, it's not even about the activities. It's about building relationships, building community and bringing people together."

FROM LEFT Kristi takes her turn on the big swing. Caleb readies his archery shot with help from Michael Maffei and Samika lyer.

Dignity in a Safe Place

or many campers, CAMP is a life-changing experience where they develop a sense of independence. For parents, CAMP provides peace of mind knowing their child is in a safe and supportive environment being cared for by trained professionals. Kristen Reid says sending her son was an easy decision.

"As soon as you drive in and you get out, everyone's so friendly, everyone's so welcoming," Reid says. "They know what they're doing, and they love these children."

At a fall retreat, she got to spend a weekend at Camp CAMP with her whole family. She shared a cabin with Payton, 9; her husband; and 6-year-old daughter.

Reid rode a horse with Payton, who is nonverbal. They share a passion for the animals, and the experience was unforgettable.

"Not only could I see it with his hand movements, I could hear it with the sound that he was making ... I could feel he was shaking with excitement," Reid says. "For me to be there and actually see and feel it for myself was a really, really touching moment for me."

The retreat also connected the Reids to other families with similar needs. "And then you can kind of bounce ideas off each other or sometimes just vent to each other when you're having a bad day and you've spent three hours on the phone with insurance," Reid says.

That community and that belonging are exactly what Briery hopes CAMP provides.

"Some days are super long and hard in different ways, helping to manage what can be challenging behaviors," he says. "It's all worth it in the end because we create this safe space where people are treated with dignity, and they're respected, and they know that they belong."

MOBILE SOLAR IS HERE



- ♦ LATEST TECHNOLOGY & ALL-IN-ONE DESIGN
- ♦ BATTERY STORAGE AND PROPANE BACKUP
- ELIGIBLE FOR THE 30% FEDERAL TAX CREDIT





WANTED: DEMO HOMESITES FOR 2023 SEASON

Display This Maintenance-Free Pool And \$AVE \$\$!

Call TODAY to Qualify for this Limited-Time Opportunity!






STAYcation at Home in 2023! **1-800-SWIMTEX** (1-800-794-6839)

A family owned and operated Jexas Company since 1986.



SLEEPING GIANTS HENRY TROST's handsome and historic hotels remain welcome West Texas oases BY PAM | FRIANC

BY PAM LEBLANC



IT ON A ROCKING CHAIR on the front porch of the Gage Hotel in Marathon, and time slips away.

In the lobby behind you, a worn leather saddle hangs from the wall. Across the street, a train rumbles past. In the distance, a gray-green carpet of cactus and brush ripples into the distance like a prickly runway.

The view probably hasn't changed much since architect Henry C. Trost designed this hotel nearly a century ago.

The two-story brick structure, with its arched entryway and wrought-iron door, is just one of hundreds of buildings-fire stations, city halls, high schools, banks and courthouses-that Trost designed across Texas, Arizona and New Mexico.

But it's the four hotels scattered throughout far West Texas that many know best. They're full of character, thoroughly Texan and located in a region of the state known for its dramatic landscapes and independentminded residents. There was almost a fifth hotel here, too—architectural documents found at the El Paso Public Library indicate plans for a hotel in the small town of Valentine, also in the Big Bend.

"I would encourage people to get off the interstate, drive down into town to visit the hotels and take a step back in time," says Margaret Smith, great-niece of Henry Trost and secretary of the board of the Trost Society, which works to preserve the architect's work. "Learn the history that was made in the hotels and the history of the area."



CLOCKWISE FROM TOP LEFT Marathon's Gage Hotel, which opened in 1927, features a grand lobby and rooms that are at once modern and rustic.



Born in 1860, Trost was the son of German immigrants. He moved from Toledo, Ohio, to El Paso in 1903 and cofounded Trost & Trost, an architectural firm, with brother Gustavus (Smith's grandfather). A third brother, Adolphus, a structural engineer, joined later.

The company built its well-appointed West Texas hotels near railroad stations and designed them with spacious lobbies and large dining rooms to accommodate business dealings. Later, the hotels also became popular among families. The firm was also known for its artistic touches and for using reinforced concrete for fireproofing.

"The buildings look like a piece of art and not just a building," Smith says. "That makes them stand out."

GAGE HOTEL Marathon

rost "was considered *the* architect of the Southwest in those years," says Carol Peterson, general manager. "If you were going to hire the best architect in those days, you would hire Henry Trost if you could."

That's what Alfred S. Gage did. The cattleman, who moved from Vermont to Texas in 1878 to seek his fortune, accumulated more than a half-million acres. He commissioned Trost to build a hotel that could double as a base to oversee his empire.

The hotel opened in 1927, but Gage died just a year later. A series of owners took over after his death, including one who tried to "spruce up" the hotel with dropped ceilings and linoleum floors.

"[Trost] had a very wide-ranging style," Peterson says. "The Gage is a bit more Mission style, as opposed to the Holland and Paisano."

J.P. and Mary Jon Bryan of Houston bought and renovated the Gage in 1978, and they still own it today. In addition to 14 rooms in the original building, with its delightfully creaky wooden floors and ranch décor (including a stuffed mountain lion), guests can book more modern rooms in the Los Portales annex.

"It's really become a very beloved, iconic Texas property," Peterson says. "It's not commercial, it's not cookie cutter. Everything about it has a hand-touched feel."

HOLLAND HOTEL Alpine

rost wasn't involved in designing the original Holland Hotel, which opened in 1912. But he designed the "new" larger building, which opened next door in 1928 and was later connected to the first.


Sink into a comfy couch in front of the fireplace in the grand lobby, and you'll see the same arched windows and decorative tiles of some of Trost's other properties.

"The thing that makes the Holland special is the position it occupies in the town of Alpine—not geographically but in people's minds," says Alicia Fernbaugh, who manages the 27-room hotel and lives in what once served as the ballroom. "It's very much the heart of the town."

The building stood vacant in the 1960s and '70s, and for a time in the '80s, part of it was converted into offices. Over time, some of the old furnishings were sold off. Now and then, an old bedframe or chandelier discovered in an attic finds its way back home to the hotel.

The Century Bar and Grill, with its shady patio, is known for its margaritas and chicken-fried steak.

"It's very welcoming and warm," Fernbaugh says. "People feel very at home here."



FROM ABOVE Holland Hotel décor and the Century Bar and Grill in Alpine.



HOTEL EL CAPITAN Van Horn

ust two blocks off Interstate 10 in Van Horn, the red neon sign of Hotel El Capitan invites travelers to pull off and enjoy a quiet respite in a mostly forgotten town. The 50-room hotel, named for the rocky peak at Guadalupe

Mountains National Park, an hour away, looks much like it did when it opened in 1930, as part of the Gateway chain of hotels operated by Charles Bassett in El Paso. Back then, ranchers gathered in the lobby to sell cattle, make land deals and sip coffee.

The Pueblo Revival-style concrete structure attracted cross-country travelers and tourists exploring nearby national parks.

The hotel closed in the late 1960s, and a bank took over the space. Then in 2007, Lanna and Joe Duncan of Fort Davis, who also own the Paisano, bought it from the bank.

"Although we are sister properties to the Paisano, and the layout inside is almost identical, the exterior is 100% different," says Starvanna Cottrell, general manager. "El Capitan was made to look more like adobe, although it's concrete. The Paisano's exterior is much more European looking."

A fountain burbles in the courtyard. In the lobby, colorful tiles, exposed wooden beams and wrought iron banisters add character. A sign salvaged from the old coffee shop hangs opposite the fireplace.

"And you can still get a 5-cent cup of coffee, no matter how you want it," Cottrell says.



FROM ABOVE The Hotel Paisano's pool was added in 1960. Outside, an inviting courtyard, and inside, a 5-cent cup of coffee.

HOTEL PAISANO Marfa

nother hotel in the Gateway chain, the Hotel Paisano in Marfa, also opened in 1930. "Hotels were built different years ago," says Vicki Barge, general manager. "They were built with more of a sense of community."

Step inside its lobby and you'll find ornate tilework hand selected by Trost, leather chairs and a stuffed buffalo head.

Like the Gage, the Paisano had close ties to the cattle industry. When it opened, trains regularly stopped in Marfa to load and unload cattle. Several ranches kept offices at the hotel.

"He wanted his buildings to look like they belonged to the landscape, and he did a great job of that," Barge says. "They do look like they should be just where they are."

Many guests know the Paisano for its connection to the 1956 film *Giant*, starring James Dean. Photographs of Dean hang on walls, and the movie plays nonstop in the lobby.

Dean, along with co-stars Elizabeth Taylor, Rock Hudson and Dennis Hopper, stayed at the Paisano for about two weeks during filming. Today, guests can book one of the hotel's 42 rooms or suites and swim in a pool that was added in 1960.

"I find it warm and friendly," Barge says. "It's kind of a look back at bygone days but still extremely viable now."



We've Found the Most Beautiful Endangered Species

Theirs sold at auction for \$226,000. Ours is JUST \$29! Curious? Read on!

To art nouveau jewelers at the turn of the last century, nothing was more beautiful than the dragonfly. In the dragonfly's long body and outstretched wings, jewelers found the perfect setting for valuable stones. These jewelers' dragonfly designs have become timeless statements of style; a dragonfly pendant designed by French jeweler René Lalique recently sold at auction for \$226,000. Inspired by his stunning artistry, we've crafted our Dragonfly Nouvelle Collection, an elegant jewelry set for **JUST \$29!**

True artisanship in Austrian crystal and yellow gold. This necklace and earring set features gorgeous multicolored enamel paired with Austrian crystals and a yellow gold finish. Ask any jeweler and they'll tell you it takes true artisanship to properly blend the blues and purples found in this enamel. While art nouveau dragonflies are hard to come by, we're helping to repopulate their numbers with this artfully stylized depiction of some of nature's smallest wonders!

A NEARLY \$400 VALUE FOR JUST \$29!

Buy the pendant, get the earrings FREE. If Stauer were a normal company, we'd sell the necklace and earrings for \$199 each, but because we engage the world's best artisans and cut out the middlemen to sell directly to you, we're offering the necklace for JUST \$29! Even better: If you buy within the next few days, we'll throw in the earrings for FREE! That's a nearly \$400 value for JUST \$29!

Act fast! The first time we ran this jewelry in our catalog, it sold out in a matter of days. Get this collection now before this offer goes extinct!

Jewelry Specifications:

- Enamel with Austrian crystal. Yellow gold finish
- Pendant: 1 ½" W x 1 ¼" H. Chain: 18" + 2", lobster clasp. Earrings: 1 ¼" L, french wire

Dragonfly Nouvelle Collection

A. Necklace \$199 \$29* + **S&P** *Save* \$170 **B.** Earrings \$199 FREE with purchase of

Dragonfly Nouvelle Necklace

*Special price only for customers using the offer code.

1-800-333-2045

Your Insider Offer Code: DFC141-01





Stauer, 14101 Southcross Drive W., Ste 155, Dept. DFC141-01, Burnsville, MN 55337 www.stauer.com

Throw Yourself a Bone

Full tang stainless steel blade with natural bone handle — now ONLY \$79!

The very best hunting knives possess a perfect balance of form and I function. They're carefully constructed from fine materials, but also have that little something extra to connect the owner with nature.

If you're on the hunt for a knife that combines impeccable craftsmanship with a sense of wonder, the \$79 Huntsman Blade is the trophy you're looking for.

The blade is full tang, meaning it doesn't stop at the handle but extends to the length of the grip for the ultimate in strength. The blade is made from 420 surgical steel, famed for its sharpness and its resistance to corrosion.

The handle is made from genuine natural bone, and features decorative wood spacers and a hand-carved motif of two overlapping feathers— a reminder for you to respect and connect with the natural world.

This fusion of substance and style can garner a high price tag out in the marketplace. In fact, we found full tang, stainless steel blades with bone handles in excess of \$2,000. Well, that won't cut it

around here. We have mastered the hunt for the best deal, and in turn pass the spoils on to our customers.

But we don't stop there. While supplies last, we'll include a pair of \$99 8x21 power compact binoculars and a genuine leather sheath FREE when you purchase the Huntsman Blade.

Your satisfaction is guaranteed. Feel the knife in your hands, wear it on your hip, inspect the impeccable craftsmanship. If you don't feel like we cut you a fair deal, send it back within 30 days for a complete refund of the item price.

Limited Reserves. A deal like this won't last long. We have only 1120 **Huntsman Blades** for this ad only. Don't let this beauty slip through your fingers. Call today!



BONUS! Call today and you'll also receive this genuine leather sheath!

Are Saying About Our Knives

— J., La Crescent, MN

"The feel of this knife is unbelievable...this is an incredibly fine instrument."

Huntsman Blade \$249*

Offer Code Price Only \$79 + S&P Save \$170

1-800-333-2045

Your Insider Offer Code: HBK190-01

You must use the insider offer code to get our special price.



14101 Southcross Drive W., Ste 155, Dept. HBK190-01 Burnsville, Minnesota 55337 www.stauer.com

*Discount is only for customers who use the offer code versus the listed original Stauer.com price.

California residents please call 1-800-333-2045 regarding Proposition 65 regulations before purchasing this product.

• 12" overall length; 6 1/2" stainless steel full tang blade • Genuine bone handle with brass hand guard & bolsters • Includes genuine leather sheath

Stauer... Afford the Extraordinary.®





GENERAL MANAGER BRAD BIERSTEDT

Take Control of Your Summer Electric Bills

IN TEXAS, WE EXPECT summers to be hot, and most of us do all we can to keep our homes as comfortable as possible while outdoor temperatures edge upward. When it comes to electricity, each of us has the power to help control our costs—we just have to make thoughtful choices to make energy savings pay off in dollars and cents.

If you don't have trees, a porch overhang or awnings that shade windows exposed to the afternoon sun, there's a good chance radiant heat is driving up indoor temperatures in your home and adding to your cooling costs.

Window coverings can help. Blinds or shades can deflect intense sunlight, and draperies lined with a thermal radiant barrier can block up to 95% of sunlight and 100% of ultraviolet rays.

Comfort and cooling are easier to maintain when you take advantage of airflow. A ceiling fan can pull warm air up above your living zone, making a difference during summer months. The evaporative effect of circulating air blowing across our skin makes us more comfortable, but that benefit disappears when we leave the room. So turn off fans in unoccupied rooms to conserve energy.

Air conditioner filters have a lot to do with airflow through your AC system. Dirty filters restrict circulation through your returns, making your AC work harder. If you can see dirt in a filter, it's likely at least 50% clogged. Follow the manufacturer's recommendations on replacing disposable filters or cleaning permanent ones, and consider checking them more frequently if you have pets.

You can achieve a 10% savings on cooling costs by turning up your thermostat 7–10 degrees from its normal setting for eight hours a day—while you're sleeping or away at work or school, for example. Turning off the air conditioning or raising the thermostat setting 20–30 minutes before you leave home can add to those savings.

You can save more money and electricity by shifting some of the most energy-intensive activities away from the hottest hours of the day. Cooking,

doing laundry and using power tools can increase heat and humidity inside your home, making it harder to reach or maintain a comfortable temperature.

Remember, controlling energy costs always works better with buy-in from everyone in your household.

- ▶ One open window anywhere can be like an uncapped chimney, pulling outdoors the conditioned air you pay to cool.
- A gaming system, computer or TV left on but idle produces nearly as much heat as it does when it's actually in use.
- Lighting and ventilation fans add convenience and comfort when they're needed, but when left on

and unattended, they waste energy.

▶ A bag of ice poured into a cooler will chill summer beverages as effectively and less expensively than an aging refrigerator in a hot garage.

Check with us for more ways to control costs and avoid seasonal billing spikes this summer.



Test GFCIs Monthly

NOW THAT EARLY summer showers have passed, it's a good time to check your home's electrical system. The ground fault circuit interrupters that prevent electrocution could be damaged by power surges during storms.

A GFCI, which can be part of an electrical receptacle or circuit breaker, trips the circuit when it detects ground faults or leaky currents. It protects the user of electrical equipment from electrocution by shutting off the path of electricity to that appliance. Since they were introduced in the 1970s, GFCIs have reduced electrocutions by 83%, according to Electrical Safety Foundation International.

GFCIs should be installed in areas where water could come into contact with electricity, including kitchens, laundry rooms, wet bars, workshops, outdoors, garages and basements. The National Electrical Code has specific rules regarding the installation of GFCI outlets in new construction.

GFCIs should be readily accessible for resetting, so they should not be placed behind appliances or heavy furniture.

Nearly 50% of the 400 electrocutions that occur each year could be prevented by using GFCIs, according to ESFI.

Even when homes do have GFCIs, most homeowners don't know how often to test them. They should be tested every month and after every power surge to check for damage.

Here's how to test your GFCIs:

- Push the reset button on the GFCI receptacle to prepare the unit for testing.
- 2. Plug a lamp into the GFCI and turn it on. The lamp's bulb should light up.
- **3.** Push the GFCI's test button. The lamp should turn itself off.
- **4.** Push the reset button again. The lamp should turn on again. If the lamp doesn't turn itself off when you press the test button, that means your GFCI is on the fritz. To fix it, call a licensed electrician. ■

Karnes Electric Cooperative

CONTACT US

P.O. Box 7, Karnes City, TX 78118 **Toll-Free** 1-888-807-3952 **Web** karnesec.org

General Manager Brad Bierstedt

Board of Directors

Paul T. Brysch Jr., President, District 5
 Clif Royal, Vice President, District 6
 Larry R. Schendel, Secretary-Treasurer, District 1
 Frank A. Geyer Jr., Assistant Secretary-Treasurer, District 3
 L. Scott McClaugherty IV, District 4
 Shirley Hofmann, District 2
 David Ross Nieschwitz, District 7

24/7 Outage Reporting

TOLL-FREE

1-888-807-3952

ONLINE

At karnesec.org using your SmartHub account, or use the SmartHub app on your mobile device.

Please be prepared to provide your account number and meter number.

PAYMENT OPTIONS

- Online or via the SmartHub app
- 24-hour pay-by-phone
- Auto bill pay
- Mail
- In person
- Night drop
- Kiosk

OFFICE LOCATIONS

Open Monday-Friday, 8 a.m.-5 p.m.

Karnes City Headquarters

1800 N. U.S. Highway 181, Karnes City

Pleasanton Member Service Center 1824 W. Goodwin St., Pleasanton

MISSION STATEMENT

Providing quality service to empower communities and improve lives.



Check us out at TexasCoopPower.com/karnes

Karnes EC Awards Scholarships



Sydney Blair Jourdanton ISD



Emery Gillespie Pleasanton ISD



Brynn Harris Poth ISD



Cali HindesJourdanton ISD



Riley Huser Karnes City ISD



Cecilia Korzekwa Poth ISD



Ricardo Marquez Pleasanton ISD



Kirby McNeill Jourdanton ISD



Zane Raabe Poth ISD



Jace Ruiz
Three Rivers ISD

KARNES ELECTRIC COOPERATIVE is pleased to announce the recipients of its \$1,500 scholarships for graduating high school seniors from the KEC service area. Recipients must be the children or dependents of an active member receiving electric service from the co-op and have the desire to further their education. This year, 10 recipients were chosen from a field of highly qualified candidates. Two of the recipients, Emery

Gillespie and Riley Huser, received a two-year or vocational school scholarship from KEC.

These awards will assist these students in making their dreams, goals and plans a reality. Karnes EC congratulates these students on their accomplishments and for receiving these scholarships. To each and every senior in the class of 2023: Congratulations, and best wishes for your future.



Gregorio Gonzales



Jacoby Gonzales



Derek Lopez

TEC Loss Control Program Awards Scholarships to Local Students

THREE STUDENTS FROM the Karnes Electric Cooperative service area have received a scholarship from Texas Electric Cooperatives' Loss Control Program. Those students are Gregorio Gonzales, Jacoby Gonzales and Derek Lopez of Karnes City Independent School District.

These scholarships are awarded annually to children of electric cooperative, electric municipal and contractor employees who participate in the statewide association's lineworker safety program.

Karnes EC congratulates these students and wishes them the best in their future endeavors. ■



Three-Bean Couscous Salad (Not Your Mother's Three-Bean Salad)

- 1 box couscous (10 ounces)
- 1 can black beans (15 ounces), drained and rinsed in cold water until water runs clear, then drained again
- 1 can cannellini (white kidney) beans (15 ounces), drained
- 1 can garbanzo beans (15 ounces), drained
- 1/4 cup chopped green onion, about 2 stalks
- 1/4 cup peeled, deseeded, chopped zucchini
- 1/4 cup chopped green bell pepper
- 1/₃ cup chopped red bell pepper
- 1/2 cup chopped parsley
- Juice of 1 lemon, about
 - 2 tablespoons
- 1 tablespoon balsamic vinegar 1/3 cup bottled ginger and sesame salad dressing
- Cook couscous as directed on the package. Cool and place in a large bowl
- **2.** Add remaining ingredients. Mix well, cover and let sit at least 4 hours, or even better, overnight.

SERVES 8

Find this and more delicious recipes online at TexasCoopPower.com.

CAROLEGOMEZ | ISTOCK.COM

TEXAS DIVISION OF EMERGENCY MANAGEMENT Hurricane Preparedness Guidelines

Hurricane season is June 1-November 30

If you're under a hurricane warning, find safe shelter right away. When a hurricane is 36 hours from arriving:

- Turn on your TV or radio in order to get the latest weather updates and emergency instructions.
- Restock your emergency preparedness kit. Include food and water sufficient for at least three days, medications, a flashlight, batteries, cash, and first-aid supplies. Learn how to build an emergency kit at ready.gov/build-a-kit.

When a hurricane is 18-36 hours from arriving:

- Bookmark your city or county website for quick access to storm updates and emergency instructions.
- Bring indoors any loose, lightweight objects that could become projectiles in high winds (e.g., patio furniture and garbage cans); anchor objects that are unsafe to bring in (e.g., propane tanks); and trim or remove trees close enough to fall on a building.

When a hurricane is 6-18 hours from arriving:

- Turn on your TV or radio or check your city or county website every 30 minutes for the latest weather updates and emergency instructions.
- Charge your cellphone so you will have a full battery in case you lose power.

When a hurricane is six hours from arriving:

- If you're not in an area that is recommended for evacuation, plan to stay at home or where you are, and let friends and family know where you are.
- Close storm shutters and stay away from windows. Flying glass from broken windows could injure you.
- Turn your refrigerator or freezer to the coldest setting and open only when necessary. If you lose power, food will last longer. Keep a thermometer in the refrigerator to be able to check the food temperature when power is restored.

To stay safe during a hurricane:

- If told to evacuate, do so immediately. Do not drive around barricades.
- If sheltering during high winds, go to a Federal Emergency Management Agency safe room; International Code Council 500 storm shelter; or a small, interior, windowless room or hallway on the lowest floor that is not subject to flooding.
- If trapped in a building by flooding, go to the highest level of the building. Do not climb into a closed attic; you may become trapped by rising floodwaters.

To stay safe after a hurricane:

- ▶ Listen to authorities for information and special instructions.
- Do not touch electrical equipment if it is wet or if you are standing in water. If it is safe to do so, turn off electricity at the main breaker or fuse box to prevent electric shock.
- Avoid wading in floodwaters, which can contain dangerous debris. Underground or downed power lines can also electrically charge the water.

división de administración de emergencias de texas Preparación para huracanes

La temporada de huracanes es del 1 de junio al 30 de noviembre

Cuando un huracán está a 36 horas de llegar:

- Prenda su televisor o radio para obtener las últimas actualizaciones meteorológicas e instrucciones de emergencia.
- Reponga su kit de emergencias. Incluya alimentos y agua suficientes para al menos tres días, medicamentos, una linterna, pilas, dinero en efectivo y suministros de primeros auxilios. Aprenda como construir un kit de emergencia en ready.gov/build-a-kit.

Cuando un huracán está a 18-36 horas de llegar:

- Marque como favorito el sitio web de su ciudad o condado para el acceso rápido de las actualizaciones de tormentas e instrucciones de emergencia.
- Traiga adentro objetos sueltos y ligeros que puedan convertirse en proyectiles con vientos fuertes (por ejemplo, muebles de patio y botes de basura); sujete objetos que no serían seguros para llevar adentro (por ejemplo, tanques de propano); y recorte o retire los árboles que están lo suficientemente cerca como para caer en un edificio.

Cuando un huracán está a 6-18 horas de llegar:

- Encienda su televisor o radio, o visite el sitio web de su ciudad o condado cada 30 minutos para obtener las últimas actualizaciones meteorológicas e instrucciones de emergencia.
- Cargue su teléfono celular para que tenga una batería llena en caso de que pierda energía.

Cuando un huracán está a seis horas de llegar:

- Si no se encuentra en un área recomendada para la evacuación, planifique quedarse en su casa o donde se encuentra y avise a sus amigos y familiares donde se encuentra.
- Cierre las contraventanas y aléjese de las ventanas. Los vidrios que vuelan de las ventanas rotas podrían dañarle.
- Ajuste la temperatura de su refrigerador o congelador a la posición más fría y ábralos solo cuando sea necesario. Si pierde la energía, la comida durará por más tiempo. Mantenga un termómetro en el refrigerador para poder verificar la temperatura de los alimentos cuando se restablezca la energía.

Para mantenerse a salvo durante un huracán:

- Si se le indica que evacue, hágalo inmediatamente. No maneje alrededor de las barricadas.
- Si se refugia durante vientos fuertes, vaya a una habitación segura de la Federal Emergency Management Agency, refugio contra tormentas del International Code Council 500 o una habitación o pasillo pequeña e interior sin ventanas en el piso más bajo que no esté sujeto a inundaciones.
- Si queda atrapado en un edificio por inundación, vaya al nivel más alto del edificio. No suba a un ático cerrado porque usted puede quedar atrapado por las crecientes inundaciones.

Para mantenerse a salvo después de un huracán:

- Escuche a las autoridades para obtener información e instrucciones especiales.
- No toque el equipo eléctrico si está mojado o si está parado en el agua. Si es seguro hacerlo, apague la electricidad en el interruptor principal o en la caja de fusibles para evitar una descarga eléctrica.
- Evite vadear en el agua de la inundación, que puede contener desechos peligrosos. Las líneas eléctricas subterráneas o caídas también pueden cargar el agua eléctricamente.



Energy-Saving Projects for the DIYer

ARE YOU A weekend warrior? If you're considering home improvement upgrades that save energy and money, we've got a couple of project ideas for you—both of which can be completed in a day or less.

Get Smart About AC

Cooling and heating your home typically account for a large portion of energy bills. Smart thermostats can help keep those costs in check; Energy Star-certified models can save you 8% or more on annual energy costs.

Smart thermostats are becoming more affordable and allow you to set custom schedules and adjust the settings from anywhere using your phone. They'll also learn your cooling and heating preferences over time.

Your new smart thermostat will come with step-by-step instructions, but this project typically involves shutting off your heating and cooling system at the breaker panel, disconnecting and removing the old thermostat, installing the new smart thermostat, and connecting it to your home Wi-Fi network.

Dry the Old-Fashioned Way

If you have enough outdoor space, a clothesline is a great way to save energy. Not only will you save on the electricity the dryer would have used, but you'll also save on cooling costs in the summer since unwanted heat from the clothes dryer won't be added to your home and make your air conditioner work harder. Additionally, air-drying is much gentler on fabrics and will keep your clothes and linens looking fresh longer.

You can create your own clothesline with two T-posts, some wire, and hook-and-eye turnbuckles. Depending on your soil, you may need some rapid-set concrete to set the posts. Another option is installing the line between two trees. A typical load of laundry requires about 35 feet of line.

If an outdoor clothesline isn't an option for you, no sweat! You can buy or easily create an indoor drying rack that folds to save space. Websites like thespruce.com and hgtv.com offer step-by-step tutorials for various indoor clothes racks.




11 th Annuar


LEUKEMIA & LYMPHOMA SOCIETY

ire

fighting blood cancers

Doors Open at **4pm**







Worlds Largest 3 Hole Double Elimination **Washer Tournament**

For more info go to Kickin for Kure Washer FB page or kickinforakure@gmail.com

Presale Tickets and More Information www.kickinforakure.com



Summer Conservation Tips

IN THE HEAT OF a Texas summer, we all want to keep cool in the air conditioning and grab a cold drink from the fridge. But remember that summer is the peak demand season for electricity, and the appliances that help make the season's searing heat bearable can also drive up your electric bill.

Keep Your Fridge Cool

With summer's high temperatures, you're more likely to open the fridge frequently for cool drinks. Here are some tips to keep refrigerator energy use to a minimum:

- ▶ Locate the refrigerator away from heat sources—the oven, the dishwasher and direct sunlight.
- ▶ Allow at least a 1-inch space around the outside of the fridge to enable air circulation.
- ▶ Clean the condenser coils at least once a year.
- ▶ Check the tightness of the door seals.
- ▶ Use a thermometer to check the inside temperatures: The fridge should be 36–38 degrees and the freezer zero to 5 degrees.

Make Friends With Your Freezer

- ▶ Keep the freezer as full as possible.
- Mark items for quicker identification to reduce open-door time.

Give Your AC an Assist

Your air conditioner works hard all summer long. **Follow these tips to keep it from heating up your electric bill too much:**

- ▶ You save 3%-5% for each degree you raise the thermostat. Try setting it at 78 degrees.
- ▶ Use ceiling fans in conjunction with the AC to feel cooler.
- ▶ Keep humidity levels as low as possible by always using an exhaust fan, if you have one, when taking a shower.
- ▶ Maintenance is important. Clean or change AC filters regularly, and have units professionally cleaned, inspected and tuned every season to keep them running at peak efficiency. ■





Work, Play Safely Around Water

FEW THINGS ARE more refreshing on a hot day than cool water—in the shower or a pool, under a sprinkler, or even from a garden hose.

Yet few things are as dangerous around the home as water that comes into contact with electricity. Some tips:

- Keep electrically powered toys, appliances, grills—anything with a plug far from the pool, bathtub, sprinkler system, sink and hoses.
- If an electric toy or appliance lands in water, don't touch it—and teach your children the same. Electricity travels quickly through water, so touching anything electrical that's wet can lead to a shock or worse—electrocution.
- Have an electrician check the electrical connections to pools, hot tubs, fountains and other outdoor water sources. They should be grounded.
- Do not use extension cords to reach outlets for washers, dishwashers, air conditioners or other appliances in wet spaces. Those appliances should be plugged into grounded outlets.
- ► Teach everyone in your household where the home's circuit breakers are located and how to switch them off during an emergency.







512-298-1858

West Texas 432-257-3640 San Antonio

469-606-5229

210-961-9990 Dallas/Fort Worth



TopWindowSolution.com

'Subject to availability, on a total purchase of 3 or more. Cannot be combined with other offers. To qualify for discount offer, initial contact for an appointment must be made and documented on or before 7/31/23 with the purchase then occurring on or before 8/10/23. No payments and deferred interest for 12 months available from third-party lenders to well qualified buyers on approved credit only. No Finance Charges will be assessed if promo balance is paid in full in 12 months. Products are marketed, sold and installed (but not manufactured) by Renewal by Andersen retailers, which are independently owned and operated under Central Texas Windows & Doors LLC, d/b/a Renewal by Andersen of Austin and San Antonio. North Texas Windows & Doors LLC, d/b/a Renewal by Andersen of Dallas/Fort Worth and West Texas. See complete information and entity identification at www.rbaguidelines.com. ©2023 Andersen Corporation. ©2023 Lead Surge LLC. All rights reserved.

FOOTNOTES IN TEXAS HISTORY



Second Sacking

Six years after the Alamo, Mexican troops twice stormed San Antonio

BY W.F. STRONG • ILLUSTRATION BY TRACI DABERKO

MOST TEXANS BELIEVE the Battle of San Jacinto settled everything. Once Mexican Gen. Antonio López de Santa Anna was decisively defeated, he signed a treaty guaranteeing Texas independence. So Mexican troops would never again set foot on Texas soil nor darken our door—right?

Not quite. Just six years after Santa Anna's Pyrrhic victory at the Alamo, Mexican forces twice tramped to San Antonio. First Gen. Rafael Vásquez showed up with 700 men to a mostly evacuated city in March 1842. They headed back across the Rio Grande after just two days, having set off a panic in Texas.

Then six months later, Santa Anna sent another army to sack San Antonio

and occupy the Alamo. Gen. Adrián Woll led a force of about 1,400 troops who awakened the town with the heart-stopping boom of a cannon blast at dawn, followed by military trumpeters playing reveille. They quickly pacified minor resistance on their way to the central plaza. This was the 19th-century version of shock and awe.

Near the plaza, Texas patriots quickly put up fierce resistance, shooting through rifle loopholes in the walls, but it was fruitless. They were surrounded by a Mexican force of many hundreds.

How did such a large army make it all the way to San Antonio without anybody noticing? Woll, a French mercenary, was quite wily. He crossed the Rio Grande about 20 miles south of Eagle Pass and Listen as W.F. Strong narrates this story on our website.



then swung north of the most traveled roads, bushwhacking his way through mesquite and mottes of trees.

When the Texians put up the white flag, they asked to return to their homes. Woll told them that "if they did not surrender at discretion, they would be exterminated without exception."

Woll took 62 prisoners, among them several high-value civilians: seven lawyers, a judge, two doctors, a surgeon and prominent business leaders. He told them they would return with him to the border, where they would be released. Instead, they were marched all the way to Mexico's infamous Perote Prison, where many were held for two years, subjected to hard labor and chains. A few died en route, and some died in captivity.

Woll didn't occupy San Antonio long. His goal was to be a disruptive force, preventing Texians from feeling secure and also to inhibit migration from the U.S. Woll's other objective was to determine if there were credible military buildups for a Texas invasion of Mexico.

Meanwhile, Texians sounded the alarm that San Antonio had fallen. Volunteers grabbed their guns and saddled their horses. They gathered in Seguin, pushed on to Salado Creek and tempted Woll to pursue them. Woll took the bait, and the Texians, from the cover of the woods, killed and wounded more than 60 Mexican soldiers while the Texians lost only one. Sadly, on another portion of the creek, three dozen Texians were killed.

Santa Anna had once again underestimated Texas. He wanted to unsettle the new republic with fear and chaos and keep them isolated. Instead, he drove the Texians toward a collective desire to join the U.S., which they did six years later.





Italian Turkey Zucchini Meatballs

LORI BEGGS UNITED COOPERATIVE SERVICES

After a bumper crop of zucchini, Beggs incorporated it into her meatball recipe, knowing her son wasn't a fan and hoping he wouldn't notice. The result: meatballs that are tender, flavorful and taste just like your favorites.

1 cup shredded zucchini

1 pound ground turkey

1/4 cup grated Parmesan cheese

1/2 onion, grated with juices

1/2 cup breadcrumbs

1 egg

1 teaspoon finely chopped garlic

1 teaspoon Italian seasoning mix

1/2 teaspoon salt

1/4 teaspoon ground black pepper

2 teaspoons olive oil

- 1. Spread shredded zucchini out onto a paper towel. Add another paper towel on top and press to absorb moisture from the zucchini.
- 2. In a bowl, mix all ingredients except for the olive oil. Form the mixture into meatballs by hand.
- 3. Heat oil in skillet over medium-high heat. Add meatballs to skillet, brown on all sides and cook through, about 15 minutes.
- 4. Serve with your favorite pasta and sauce.

SERVES 4

MORE RECIPES >



\$500 WINNER

Fresh Corn Loaf

CATHY TOWER HAMILTON COUNTY EC

Perfect for brunch or Sunday dinner, Tower's fresh corn loaf is bursting with garden flavors. A hint of cayenne pepper makes the fresh vegetables pop. Serve warm with butter or honey. This loaf is even tastier the next day.

SERVES 8-10

2 cups fresh corn kernels 1 cup chopped tomatoes 1/2 cup chopped onion 3/4 cup chopped green bell pepper

1/8 teaspoon cayenne pepper

2 teaspoons salt

1 cup yellow cornmeal

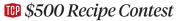
1 cup grated cheddar cheese

2 eggs

1/2 cup evaporated milk

1/2 cup water

- 1. Preheat oven to 350 degrees. Apply cooking spray to a 2-quart baking dish.
- 2. In a bowl, combine corn, tomatoes, onion, bell pepper, cayenne pepper, salt, cornmeal and cheese.
- 3. In another bowl, whisk together eggs, evaporated milk and water. Add to corn mixture and mix well.
- 4. Spoon into baking dish. Bake 1 hour, or until a toothpick inserted comes out clean.



SLOW COOKER DUE JULY 10 We want your best set-and-forget recipes. Submit yours online by July 10 for a chance to win \$500.



Candied Jalapeños

JILEEN PLATT BOWIE-CASS EC

Platt gifts her East Texas pepper bounty by cooking up candied jalapeños. These tasty gems are delicious on sandwiches, burgers, eggs and tacos. The recipe can easily be doubled.

1/2 pound jalapeño peppers 1 cup sugar 1/2 cup cider vinegar 1/2 teaspoon ground turmeric 1/2 teaspoon ground ginger 1/8 teaspoon ground allspice

- 1. Prepare a water bath canner or a large pot and heat to boiling, adding half-pint jars and lids to sterilize.
- 2. Slice ialapeños into 1/4-inch round slices.
- 3. In a saucepan combine sugar, vinegar, turmeric, ginger and allspice. Bring to a boil, then reduce the heat to a simmer, stirring occasionally. Cook until syrup has reduced and thickened.



- 4. Carefully add jalapeños to warm jars, gently pushing down, filling up to leave 1/2-inch headspace.
- 5. Ladle hot syrup over jalapeños, leaving 1/4-inch headspace and removing air bubbles. Wipe rims, top with canning lid and screw on bands. Continue until all ialapeños are canned.
- 6. Return jars to canner and return to a boil. Boil for 10 minutes. Remove jars, allow to cool. Store in a cool, dark place.

MAKES 4 HALF-PINT JARS

Essential Canning Tools

BY MEGAN MYERS

Canning doesn't have to be complicated, but you'll want to have these basics before you start.


Large pot: You don't need a special water bath canning pot; any pot large enough to hold jars covered with water will do. Make sure to keep jars from touching the bottom of the pot.

Jar lifter.: These special tongs help you transfer hot jars into and out of the water bath.

Wooden dowel or chopstick: Use either of these implements instead of a knife to remove air bubbles to prevent scratching the inside of the jar.

Fresh canning lids: Wax seal lids cannot be reused, so be sure to have enough on hand. Rings can be reused until they start to rust.





ENTER TO WIN 5 POUNDS OF XAS GULF SHRIMP LIVERED TO YOUR DOOR!





TCP Enter online at TexasCoopPower.com/contests









www.ddmbuildings.com











Advertise in *Texas Co-op Power* Marketplace Elaine Sproull (512) 486-6251 advertising@TexasCoopPower.com

HIT THE ROAD



One Weird Wonder

Austin's Cathedral of Junk is an unfolding work of ... art?

BY CHET GARNER

THEY SAY ONE MAN'S trash is another man's treasure. If that's true, I was standing atop one of the most valuable treasure heaps in all of Texas. But rather than a pile of gold bullion or Fabergé eggs, this treasure trove consisted of busted TVs, at least one prosthetic leg and about 60 tons of accumulated stuff. It's definitely not the sort of "treasure" that sells at fancy auctions. But for artist Vince Hannemann, this is indeed a priceless work of art.

I was in Hannemann's South Austin backyard, atop his infamous Cathedral of Junk, a 30-foot tower consisting of multiple rooms and countless layers of—for lack of a better word—junk. License plates, wheelchairs and action figures formed into one massive structure that Hannemann started building in the late 1980s using pieces of his own trash.

As it took shape, neighbors started bringing him boxes of refuse that he puzzled and wired into the ever-expanding mass. Over three decades, the pile of trash became something more. It became a cathedral.

As he gave me a tour, Hannemann pointed out some of his favorite items that came with their own mysterious origin stories. One was a dented and burned timecard punch clock. "Did somebody get fired, smash the clock and then set the building on fire?" he wonders.

At first, the cathedral's haphazard form seemed like chaos, but as I walked the grounds, I slowly noticed that every room, wall and panel had a theme. Sometimes the junk was organized by color, other times by its decade of creation. Before long, the junk transformed into a work of art before my eyes. It's a creation too glorious for any gallery and more appropriately exhibited in an Austin backyard.

ABOVE Appointments are required to pay homage at the backyard Cathedral of Junk.

See more of the clutter that makes Chet's heart flutter in the video on our website. And see all his Texplorations on The Daytripper on PBS.



Know Before You Go

Call ahead or check an event's website for scheduling details, and check our website for many more upcoming events.

JULY

01

Cuero [1-August 26] Black Cowboys: An American Story, (361) 277-2866, chisholmtrailmuseum.org

07

Kerrville [7–8] Open Pro Rodeo, (830) 997-1864, kerrvilletexascvb.com

08

Weatherford Parker County Peach Festival, (817) 596-3801, parkercountypeachfestival.org

13

Fort Stockton [13–15] Water Carnival, fswatercarnival.org

14

Hempstead [14–15] Watermelon Festival, (979) 921-5095, hempsteadwatermelon festival.com

Laredo [14–16] International Sister Cities Festival, (956) 794-2200, visitlaredo.com

Ingram [14–15, 21–22, 28– 29] The Last Round-up of the Guacamole Queens, (830) 367-5121, hcaf.com

15

Brownwood Dino Day, (325) 641-1926, browncountymuseum.org

Burnet 100-Year Boat-a-Thon, (830) 798-7632, tpwd.texas.gov

Friona Cheeseburger Festival, (806) 250-2761, friona-chamber.com

19

Amarillo [19–22] Iron Horse Shoot Out, (806) 353-2911, ironhorseshootout.com

Fredericksburg Historic Wrede School Open House, (830) 685-3321, historicschools.org

Palestine [21-23, 28-30] Matilda the Musical, thetexastheater.com

Naples [28-29] Watermelon Festival and Rodeo, (903) 458-0425, facebook.com/ naplesmelonpatch

Boerne Hot Summer Night Antique Tractor Pull, (210) 445-1080, theagricultural.org

Giddings Sip and Shop: Christmas in July, (979) 542-3455, giddingstx.com

Kingsville Back to School Festival, (361) 500-5892, cbabbq.com

Stephenville Elks Lodge **BBQ** Cookoff, (254) 979-5019, facebook.com/ stephenvilleelksbbq

AUGUS

Huntsville [4-5] Genealogy Weekend, (936) 291-5471, huntsvilletx.gov

Olton [4-5] Sandhills Celebration, (806) 285-2292, oltonchamber.org

Kerrville [4-5, 11-13, 18-20] A Murder is Announced, (830) 896-9393, caillouxperformingarts.com

Camp Wood Old Settlers Reunion, (830) 597-6241, nuecescanyonchamber.org

m Submit Your Event

We pick events for the magazine directly from TexasCoopPower.com. Submit your October event by August 1, and it just might be featured in this calendar.







Grapevine, Texas is your destination for family fun this summer! Conveniently located between Dallas and Fort Worth, Grapevine is perfectly placed for a summer staycation or day trip. Enjoy family favorites like Grapevine Vintage Railroad, Great Wolf Lodge and LEGOLAND® Discovery Center or make a splash at Gaylord Texan's Paradise Springs Water Park. You definitely won't want to miss the all-new Meow Wolf Grapevine bringing its never-before-seen immersive art experience to Grapevine Mills beginning Summer 2023!

Book your stay at GrapevineTexasUSA.com



Contact us at 800.633.8969 or **roofover.com**



www.mattsonfinancialservices.com

BLAKE MATTSON, CFP™ Signal Securities, Inc., 5400 Bosque, 4th Floor, Waco, TX 76710

Serving Customers All Over Texas

All C.D.'s are insured to \$250,000 per institution by the F.D.I.C. All C.D.'s are subject to availability. Securities offered thru Signal Securities, Inc.. Member FINRA/SIPC 700 Throckmorton, Ft. Worth, TX 76102. (817 877-4256.



Whether you are home or away, protect what matters most from unexpected power outages with a Generac Home Standby Generator.

FREE GENERATOR BUYER'S GUIDE AND LEARN ABOUT A SPECIAL, LIMITED-TIME OFFER

Call or visit our website to receive your FREE Buyer's Guide today!

(833) 410-1449 Generac.com/buyers-guide

GENERAC







Get our best content delivered to your inbox every month!

We bring you everything Texas: its culture, people, food, history and travel, plus our monthly contest winners and more.

Sign up now
TexasCoopPower.com/join

Waterfalls

"Just a winding stream where I can drift and dream
And now I'm waiting for you
By a waterfall I'm calling you
We can share it all beneath a ceiling of blue."
—From the song *By a Waterfall* by Sammy Fain and Irving Kahal

CURATED BY GRACE FULTZ



1 RANDY DULL COSERV Gooseberry Falls in Minnesota.


2 DEANNE BROWN PEDERNALES EC

"Vernal Falls in Yosemite National Park offers hikers a reminder of the power of nature."

3 MIKE PRESTIGIACOMO BARTLETT EC Rainbow falls.

4 SABRENA ST. CLERGY JASPER-NEWTON EC

"Colorado Bend State Park—a hidden gem."





Upcoming Contests


DUE JUL 10 Golden Hour
DUE AUG 10 Mailboxes
DUE SEP 10 Local Landmarks



Enter online at TexasCoopPower.com/contests.

See Focus on Texas on our website for more Waterfalls photos from readers.





Honest-to-Goodness Veggies

In the country, a trusted type of commerce still works

BY MIKE LEGGETT ILLUSTRATION BY ANNA GODEASSI

FOLKS DO THINGS differently out in the country, whether it's putting in a garden, processing their own hogs or raising beef to market.

Larry Westphal does a little of everything on his land along County Road 202 in Burnet County. Westphal, 70, has some cows and 200 head of sheep to keep him busy most of the year, but he's taken his garden to a whole new level.

He plants and harvests vegetables and tomatoes in a plot near his house that's about 40 feet square. With his wife, Judy, he picks, eats and cans what he is able to, but he still has a surplus almost every summer.

So Westphal decided to test his entrepreneurial skills and sell some of his annual harvest at local farmers markets. He also built himself a display stand several years back and sells squash and tomatoes and sometimes peppers to anyone who wants them.

But Westphal doesn't sit by the stand, near the gate to his property. Rather, he hand-letters signs for each vegetable and sells them individually on the honor system.

The money goes into a small box that hangs off the stand, which could present a temptation for some, but this system works for Westphal. "Everybody around here is pretty honest," he says. "Unless it's a cat or one of the neighbor's chickens, I don't lose anything to somebody stealing it."

The little bit of money the stand generates doesn't go very far. "It pays for the seed," says Westphal, a Pedernales Electric Cooperative member. "That's about all it does."

Most of his business is local, too. "I think most of it is just our neighbors," Westphal says. "Everybody has been pretty honest. I figure if they're that hungry, they're welcome to it."

When we're driving past during the week, my wife and I debate how we'd eat our squash, if we bought some. I'm a sliced-and-fried guy, but Rana prefers stewed with onions—each the way our mothers made it.

Westphal comes by his gardening and farming instincts naturally. His grandfather, who emigrated to the U.S. from Germany, ran a dairy in Minnesota for years. "My dad left that place as fast as he could," Westphal says, remarking on what a tough business it was.

His maternal grandfather was a sharecropper in Oklahoma, where Westphal spent some of his early days walking along behind a tractor. "I was 4 or 5 years old, and you can't make a living off a place like that anymore."

There's not much money selling surplus vegetables for a dollar apiece either, but there's more satisfaction. And that's why he does it. ■

To some, sunglasses are a fashion accessory...

But When Driving, These Sunglasses May Save Your Life!

Drivers' Alert: Driving can expose you to more dangerous glare than any sunny day at the beach can... do you know how to protect yourself?

The sun rises and sets at peak travel periods, during the early morning and afternoon rush hours and many drivers find themselves temporarily blinded while driving directly into the glare of the sun. Deadly accidents are regularly caused by such blinding glare with danger arising from reflected light off another vehicle, the pavement, or even from waxed and oily windshields that can make matters worse. Early morning dew can exacerbate this situation. Yet, motorists struggle on despite being blinded by the sun's glare that can cause countless accidents every year.

Not all sunglasses are created equal. Protecting your eyes is serious business. With all the fancy fashion frames out there it can be easy to overlook what really matters—the lenses. So we did our research and looked to the very best in optic innovation and technology.

Sometimes it does take a rocket scientist. A NASA rocket scientist. Some ordinary sunglasses can obscure your vision by exposing your eyes to harmful UV rays, blue light, and reflective glare. They can also darken useful vision-enhancing light. But now, independent research conducted by scientists from NASA's Jet Propulsion Laboratory has brought forth ground-breaking technology to help protect human eyesight from the harmful effects of solar radiation light. This superior lens technology



Slip on a pair of Eagle Eyes® and everything instantly appears more vivid and sharp. You'll immediately notice that your eyes are more comfortable and relaxed and you'll feel no need to squint. The scientifically designed sunglasses are not just fashion accessories—they are necessary to protect your eyes from those harmful rays produced by the sun during peak driving times.

was first discovered when NASA scientists looked to nature for

a means to superior eye protection—specifically, by studying the eyes of eagles, known for their extreme visual acuity. This discovery resulted in what is now known as Eagle Eyes®.

The Only Sunglass Technology Certified by the Space Foundation for UV and Blue-Light Eye Protection. Eagle Eyes® features the most advanced eye protection technology ever created. The TriLenium® Lens Technology offers triple-filter polarization to block 99.9% UVA and UVB—plus the added benefit of blue-light eye protection. Eagle Eyes® is the only optic technology that has earned official

recognition from the Space Certification Program for this remarkable technology. Now, that's proven science-based protection.

The finest optics: And buy one, get one FREE! Eagle Eyes® has the highest customer satisfaction of any item in our 20 year history. We are so excited for you to try the Eagle Eyes® breakthrough technology that we will give you a second pair of Eagle Eyes® Navigator™ Sunglasses FREE—a \$59.95 value!

That's two pairs to protect your eyes with the best technology available for less than the price of one pair of traditional sunglasses. You get a pair of Navigators with stainless steel black frames and the other with stainless steel gold, plus one hard zipper case and one micro-fiber drawstring cleaning pouch are included. Keep one pair in your pocket and one in your car.

Your satisfaction is 100% guaranteed. If you are not astounded with the Eagle Eyes® technology, enjoying clearer, sharper and more glare-free vision, simply return one pair within 30 days for a full refund of the purchase price. The other pair is yours to keep. No one else has such confidence in their optic technology. Don't leave your eyes in the hands of fashion designers, entrust them to the best scientific minds on earth. Wear your Eagle Eyes® Navigators

Black Stainless
Steel Sunglasses

Receive the Navigator™ Gold
Sunglasses (a \$59.95 value) FREE!
just for trying the Navigator™ Black

Studies by the National Highway Traffic Safety Administration

(NHTSA) show that most (74%)

of the crashes occurred

on clear, sunny days

Navigator™



Navigator™ Gold Stainless Steel Sunglasses

Certified EAGLE EYES® was developed from original NASA Optic technology and was recently inducted into the Space Foundation Technology Hall of Fame.

Fit-ons available for \$39 + S&H Black or Tortoise-Shell design

with absolute confidence, knowing your eyes are protected with technology that was born in space for the human race.

Two Pairs of Eagle Eyes® Navigator™ Sunglasses \$119.90†

Offer Code Price \$49 + S&P Save \$70.90
Offer includes one pair each Navigator™
Black and Navigator™ Gold Sunglasses

1-800-333-2045

Your Insider Offer Code: EEN972-06 You must use this insider offer code to get our special price.



14101 Southcross Drive W., Ste 155, Dept. EEN972-06 Burnsville, Minnesota 55337 www.stauer.com

Rating of A+

† Special price only for customers using the offer code versus the price on Stauer.com without your offer code.

 $Smart\ Luxuries - Surprising\ Prices^{^{\text{\tiny TM}}}$

Protection and Style all with One Roof.

MUELLER METAL ROOFING



Beauty, strength, and durability are what you get with a Mueller metal roof. Select from over 30 designer colors and various panel styles to complement your home. Protection and curb appeal from a company you can trust.

MUELLER, INC.
METAL BUILDINGS, ROOFING & COMPONENTS